





### **EXPANSION JOINT SYSTEMS**

be regarded as a high standard since more than 50 years of service and are well known for their fully developed designs.


Over 10 million metres of profiles have been performing to complete satisfaction of Architects, Builders ans Owners through out decades of use.

This is our assurance of high quality standard and lasting peace in mind.

Our dedicated and innovative engineering department ensures that you will get exactly the expansion joint system you need, independent if a profile from our standard program or a special construction is required.

Several certificates about e.g. load capacity, duration or skid resistance of well known, independent institutes in Germany and foreign countries confirm our commitment.

Our experience, our advanced engineering department and our passion are your guarantee for expansion joint systems on the highest possible standard.



Our advice as to applications and other recommendations are based on comprehensive research work and years of experience. They are, however without liability (also in respect of third parties) and do not relieve our customers of the responsibility to check the suitability of our products and processes for their intended purposes.

We reserve the right to make technical changes without prior notice.



## **INDEX**

### CATALOGUE NO 1

## \_MIGUA\_\_\_\_\_

SUBJECT		DESCRIPTION	PAGE
MIGUA EXPANSION JO	DINT SYSTEMS	FOR FLOORS	2–39
Series FL 21/, FV 35/.	FV 41/	Small visible surface, movement capacity up to 14 mm,	
	,	Joint width up to 35 mm	2–7
Series ES 20/		Solid stainless steel, movement capacity up to 5 mm,	
		Joint width up to 20 mm	8–9
Series ES 33/, ES 39/	<b>'</b>	Solid stainless steel, movement capacity up to 14 mm,	
,		Joint width up to 35 mm	10–11
Series ES 60/		Solid stainless steel, movement capacity up to 16 mm,	
		Joint width up to 50 mm	12–14
Series FP 55/, FP 55/	4S, FPG 55/	Movement capacity up to 22 mm,	
FP 55/MS/NI		Joint width up to 58 mm	15–18
Series FP 60/, FP 60/	MS/NI, FP 70/,	For heavy duty floors, joint width up to 105 mm, movement	
FP 70/NI, FP 1	00/NI, FPO 116/	capacity up to 30 mm, with brass or stainless steel cappings	19–24
Series FP 135/		For large movements up to 34 mm,	
		Joint width up to 120 mm	25
Series ESF 8/ES, ESF	= 9/ZK, ESF 22/NI	Contraction Joint Systems	
		Joint width from 5 to 12 mm	26–27
Series FN 20/12 to FN 9	90/20, FN 110/30, FSN 50/15	Surface fixing	
		Joint width from 20 to 90 mm	28–33
Series FS 99/, FS 146	·/	All-metal profile for joint width up to 114 mm	
		Movement capacity up to 50 mm	34–35
FLOOR/WALL-CONNE	CTIONS	Corner-Versions	
		E1, E3, E4	36–37
INSTALLATION INSTRI	UCTIONS	For contraction joints, for floating floor finishes	
TDANIGITIONS		for sheets, tiles and compositive screed	38–39
TRANSITIONS		Transitions	20
		Examples	32
MIGUA EXPANSION JO	DINT SYSTEMS	FOR WALLS AND CEILINGS	40–52
O D 40/ D 45/	D 00/	Hodon olaston	
Series D 12/, D 15/,	D 20/	Under plaster	40.44
Corios EA SE/ EA 19/		Joint width up 10 to 350 mm	40–41
Series FA 25/, FA 12/.		Surface fixing	42–44
INSTALLATION INSTRI	ICTIONS	Joint width up 10 to 350 mm SERIES	42-44
INSTALLATION INSTRI	JCTIONS	02120	45
Series WP 255/22		D/, FA 25/, FA 12/ All-Metal profile for walls and ceilings	43
Selles VVI 255/22		Joint width up to 110 mm	46
Series KF 55/, KF 250	<b>N</b>	Klemmfix-profiles with special steel spring clip	40
OCIICS IXI 30/, IXI 230	<i>n</i>	Joint width from 15 to 80 mm	47–49
Series DF 35/12, DF 50	/12	Sandwich type plasterboard	77-73
OCIIC3 DI 00/12, DI 00	112	Joint width up to 50 mm	50
Series FB 20/		Precast construction and fair faced in-situ concrete	30
CONCO I B Zor		Joint width from 10 to 45 mm	51
SPECIAL PROFILES		Special profiles	0.
OI LOWEL MOTILLO		outside the standard program	52
			_
Our Catalogue No.2:	<b>MIGUTRANS</b> -Expansion Joi pallet trucks.	int Systems – informs you on all-metal systems to be used by fork lift tr	ucks and
Our Catalogue No.3:		Systems – informs you on watertight systems for car parks, ramps, gara kitchens and swimming-pool-areas.	ages,
Our Catalogue No.5:	MIGUNOX-Expansion Joint surface for heavy duty use.	Systems – informs you on solid stainless steel constructions, watertight	, even




## SERIES FL 21/..., FLK 21/..., FLT 21/..., FLG 21/...

FOR FLOORS WITH DIFFERENT TYPES OF COVERINGS

### MIGUA\_

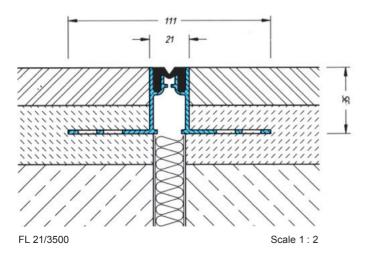
- INSERT REPLACEABLE AT ANY TIME
- SECURE FIXING BY PERFORATED MOUNTING BRACKETS
- **PROFILE ABSORBS SETTLEMENTS**
- **MOVEMENT CAPACITY 5 MM**
- FOR JOINT WIDTHS UP TO 20 MM



#### TECHNICAL DATA

Profile	Joint width max. mm	Total movement mm	Visible width of profile mm	Total width of profile mm	Installation height mm	*Load capacity private cars + lorries (DIN 1072) kN	Load capacity fork lift trucks (DIN 1055) kN
FL 21/2000	20	5 +3/-2	21	107	20	30	not allowed
FL 21/3500	20	5 +3/-2	21	111	35	30	not allowed
FL 21/5000	20	5 +3/-2	21	111	50	30	not allowed
FLK21/2000	20	5 +3/-2	21	107	20	30	not allowed
FLK21/3500	20	5 +3/-2	21	111	35	30	not allowed
FLK21/5000	20	5 +3/-2	21	111	50	30	not allowed
FLT 21/2000	20	5 +3/-2	21	107	20	30	not allowed
FLT 21/3500	20	5 +3/-2	21	111	35	30	not allowed
FLT 21/5000	20	5 +3/-2	21	111	50	30	not allowed
FLG21/2000	20	2 +1/-1	21	107	20	30	not allowed
FLG21/3500	20	2 +1/-1	21	111	35	30	not allowed
FLG21/5000	20	2 +1/-1	21	111	50	30	not allowed

<sup>\*</sup> not designed for permanent use



#### **MATERIAL**

Aluminium side plates with perforated aluminium mounting brackets. Flexible high quality elastomeric insert, long wearing, weather resistant, temperature resistant (-30°C to + 120°C), extensively resistant to oils, acids and bitumen.

Production length: 4 m

Corner versions E3 and E4: page 36–37 Installation instructions: page 38–39

SERIES FL 21/...

for joints in sheet or tile covered floors

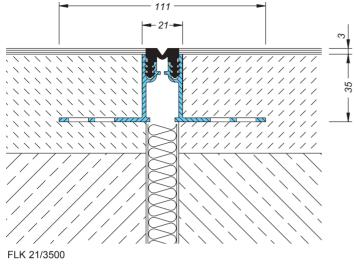
Standard colours: black, grey



## SERIES FL 21/..., FLK 21/..., FLT 21/..., FLG 21/...

FOR FLOORS WITH DIFFERENT TYPES OF COVERINGS

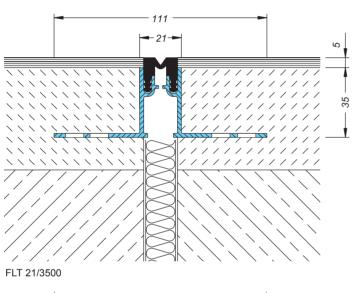
### **MIGUA**



## SERIES FLK 21/... for joints in floors with PVC covering

Flexible insert made of modified PVC can be welded to PVC coverings for waterproofness. **Upstand: 3 mm** 

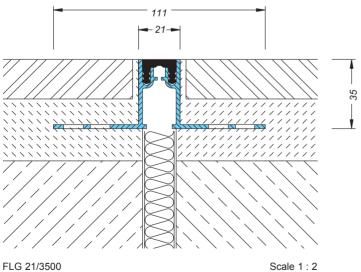
Standard colour: grey



## **SERIES FLT 21/...** for joints in floors with carpet

Flexible high quality elastomeric insert, long wearing, weather resistant, temperature resistant (-30°C to + 120°C), extensively resistant to oils, acids and bitumen. **Upstand: 5 mm** 

Standard colour: black, grey



# SERIES FLG 21/... for joints with hygienic requirements

Flexible high quality elastomeric insert, long wearing, weather resistant, temperature resistant (-30°C to + 120°C), extensively resistant to oils, acids and bitumen.

Standard colour: grey

Profiles of series FLK 21/... and FLT 21/... are supplied with flush mounted distance insert of profile FL 21/....

The top edge of the aluminium profile can be used as a screeding guide. The distance insert protects the profile until covering is laid.

This method avoids damage of profile caused by site traffic.

For installation in asphalt, please ask for our technical advice.




## SERIES FV 35/..., FV 41/...

FOR WALLS AND FLOORS

### MIGUA\_

- INSERT REPLACEABLE AT ANY TIME
- POSITIVE CONNECTION
  OF PRODUCTION LENGTHS BY
  STAGGERING THE JOINTS
- ADJUSTABLE INSTALLATION HEIGHTS
- **MOVEMENT CAPACITY 14 MM**
- FOR JOINT WIDTHS UP TO 35 MM



#### TECHNICAL DATA

Profile	Joint width max. mm	Total movement mm	Visible width of profile mm	Total width of profile mm	Installation height mm	*Load capacity private cars + lorries (DIN 1072) kN	Load capacity fork lift trucks (DIN 1055) kN
FV 35/1500	30	10 +/-5	35	108	15	30	not allowed
FV 35/2000	30	10 +/-5	35	108	20	30	not allowed
FV 35/2500	30	10 +/-5	35	108	25	30	not allowed
FV 35/3500	30	10 +/-5	35	125	35	30	not allowed
FV 35/5000	30	10 +/-5	35	125	50	30	not allowed
FV 35/4055	30	10 +/-5	35	108	40, 45, 50, 55	30	not allowed
FV 35/6075	30	10 +/-5	35	108	60, 65, 70, 75	30	not allowed
FV 35/7590	30	10 +/-5	35	108	75, 80, 85, 90	30	not allowed
FV 35/90105	30	10 +/-5	35	108	90, 95, 100, 105	30	not allowed

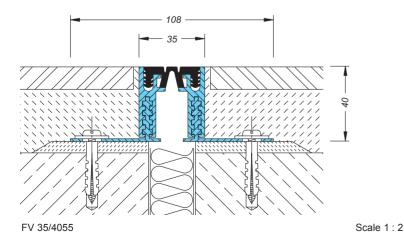
\*not designed for permanent use

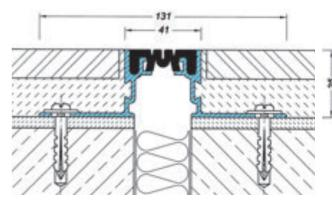
#### **MATERIAL**

Aluminium side plates with perforated aluminium mounting brackets. Flexible high quality elastomeric insert, long wearing, weather resistant, temperature resistant (-30°C to + 120°C), extensively resistant to oils, acids and bitumen. Production length: 4 m, Standard colours: black, grey, brown, light beige, Corner versions: page 36–37, Installation instructions: page 38–39.

For installation in asphalt, please ask for our technical advice.

Also available with special insert as **FV41/...**Standard colours: black, grey, light beige, total movement 14 mm +/-7 mm





: 2 FV 41/3500




### SERIES FK 35/...

#### FOR FLOORS WITH PVC COVERINGS

### MIGUA \_\_\_\_

- INSERT REPLACEABLE AT ANY TIME
- POSITIVE CONNECTION
  OF PRODUCTION LENGTHS BY
  STAGGERING THE JOINTS
- ADJUSTABLE INSTALLATION HEIGHTS
- **MOVEMENT CAPACITY 10 MM**
- FOR JOINT WIDTHS UP TO 30 MM

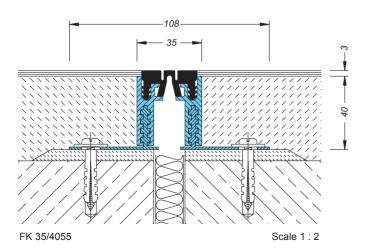


#### TECHNICAL DATA

Profile	Joint width max. mm	Total movement mm	Visible width of profile mm	Total width of profile mm	Installation height mm	*Load capacity private cars + lorries (DIN 1072) kN	Load capacity fork lift trucks (DIN 1055) kN
FK 35/1500	30	10 +/-5	35	108	15	30	not allowed
FK 35/2000	30	10 +/-5	35	108	20	30	not allowed
FK 35/2500	30	10 +/-5	35	108	25	30	not allowed
FK 35/3500	30	10 +/-5	35	125	35	30	not allowed
FK 35/5000	30	10 +/-5	35	125	50	30	not allowed
FK 35/4055	30	10 +/-5	35	108	40, 45, 50, 55	30	not allowed
FK 35/6075	30	10 +/-5	35	108	60, 65, 70, 75	30	not allowed
FK 35/7590	30	10 +/-5	35	108	75, 80, 85, 90	30	not allowed
FK 35/90105	30	10 +/-5	35	108	90, 95, 100, 105	30	not allowed

\*not designed for permanent use

Profile is supplied with flush mounted distance insert. The top edge of the aluminium profile can be used as a screeding guide. The distance insert protects the profile until covering is laid. This method avoids damage of profile caused by site traffic.



#### **MATERIAL**

Aluminium side plates with perforated aluminium mounting brackets. Flexible insert made of modified PVC, can be welded to PVC coverings for waterproofness **Upstand: 3 mm** 

Production length: 4 m

Standard colours: black, grey, brown, beige

Corner versions: page 36–37 Installation instructions: page 38–39

For installation in asphalt, please ask for our technical advice.




### SERIES FT 35/...

#### FOR FLOORS WITH CARPETS

### MIGUA \_\_\_\_

- INSERT REPLACEABLE AT ANY TIME
- POSITIVE CONNECTION
  OF PRODUCTION LENGTHS BY
  STAGGERING THE JOINTS
- ADJUSTABLE INSTALLATION HEIGHTS
- **MOVEMENT CAPACITY 10 MM**
- FOR JOINT WIDTHS UP TO 30 MM

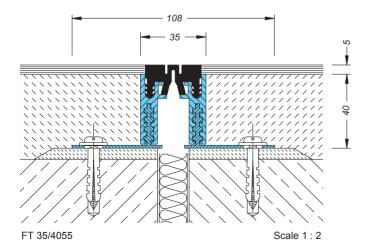


#### TECHNICAL DATA

Profile	Joint width max. mm	Total movement mm	Visible width of profile mm	Total width of profile mm	Installation height mm	*Load capacity private cars + lorries (DIN 1072) kN	Load capacity fork lift trucks (DIN 1055) kN
FT 35/1500	30	10 +/-5	35	108	15	30	not allowed
FT 35/2000	30	10 +/-5	35	108	20	30	not allowed
FT 35/2500	30	10 +/-5	35	108	25	30	not allowed
FT 35/3500	30	10 +/-5	35	125	35	30	not allowed
FT 35/5000	30	10 +/-5	35	125	50	30	not allowed
FT 35/4055	30	10 +/-5	35	108	40, 45, 50, 55	30	not allowed
FT 35/6075	30	10 +/-5	35	108	60, 65, 70, 75	30	not allowed
FT 35/7590	30	10 +/-5	35	108	75, 80, 85, 90	30	not allowed
FT 35/90105	30	10 +/-5	35	108	90, 95, 100, 105	30	not allowed

\*not designed for permanent use

Profile is supplied with flush mounted distance insert. The top edge of the aluminium profile can be used as a screeding guide. The distance insert protects the profile until covering is laid. This method avoids damage of profile caused by site traffic.



#### MATERIAL

Aluminium side plates with perforated aluminium mounting brackets. Flexible high quality elastomeric insert, long wearing, weather resistant, temperature resistant (-30°C to + 120°C), extensively resistant to oils, acids and bitumen.

Upstand: 5 mm

Production length: 4 m Standard colours: black, grey, beige Corner versions: page 36–37 Installation instructions: page 38–39

For installation in asphalt, please ask for our technical advice.




## SERIES FG 35/..., FG 41/...

FOR WALLS AND FLOORS WITH HYGIENIC REQUIREMENTS

### MIGUA\_

- INSERT REPLACEABLE AT ANY TIME
- POSITIVE CONNECTION
  OF PRODUCTION LENGTHS BY
  STAGGERING THE JOINTS
- ADJUSTABLE INSTALLATION HEIGHTS
- **SMOOTH VISIBLE SURFACE**
- FOR JOINT WIDTHS UP TO 35 MM
- ANTIBACTERIAL AND PHYSIOLOGICALLY SAFE



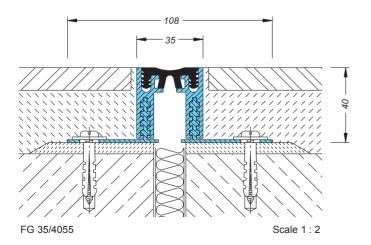
#### TECHNICAL DATA

Profile	Joint width max. mm	Total movement mm	Visible width of profile mm	Total width of profile mm	Installation height mm	*Load capacity private cars + lorries (DIN 1072) kN	Load capacity fork lift trucks (DIN 1055) kN
FG 35/1500	30	6 +/-3	35	108	15	30	not allowed
FG 35/2000	30	6 +/-3	35	108	20	30	not allowed
FG 35/2500	30	6 +/-3	35	108	25	30	not allowed
FG 35/3500	30	6 +/-3	35	125	35	30	not allowed
FG 35/5000	30	6 +/-3	35	125	50	30	not allowed
FG 35/4055	30	6 +/-3	35	108	40, 45, 50, 55	30	not allowed
FG 35/6075	30	6 +/-3	35	108	60, 65, 70, 75	30	not allowed
FG 35/7590	30	6 +/-3	35	108	75, 80, 85, 90	30	not allowed
FG 35/90105	30	6 +/-3	35	108	90, 95, 100, 105	30	not allowed

\*not designed for permanent use

Also available with special insert as FG 41/...

Max Joint width 35 mm, Total movement 6 mm +/- 3 mm, Standard colours: grey, black, light beige.



#### MATERIAL

Aluminium side plates with perforated aluminium mounting brackets. Flexible high quality elastomeric insert, long wearing, weather resistant, temperature resistant (-30°C to + 120°C), extensively resistant to oils, acids and bitumen. Insert with smooth surface (no grooves).

Production length: 4 m

Standard colours: black, grey, brown, light beige

Corner versions : page 36–37 Installation instructions: page 38–39

For installation in asphalt, please ask for our technical advise.




## **SERIES ES 20/... SOLID STAINLESS STEEL**

FOR WALLS AND FLOORS, RESISTANT TO AGGRESSIVE MEDIA

### MIGUA \_\_\_\_

- INSERT REPLACEABLE AT ANY TIME
- SECURE FIXING BY PERFORATED MOUNTING BRACKETS
- **PROFILE ABSORBS SETTLEMENTS**
- RESISTANT TO AGGRESSIVE MEDIA
- ANTIBACTERIAL AND PHYSIOLOGICALLY SAFE (ESG 20/...)



#### TECHNICAL DATA

Profile	Joint width max. mm	Total movement mm	Visible width of profile mm	Total width of profile mm	Installation height mm	*Load capacity private cars + lorries (DIN 1072) kN	Load capacity fork lift trucks (DIN 1055) kN
ES 20/2000	20	5 +3/-2	20	117	20	30	not allowed
ES 20/3500	20	5 +3/-2	20	117	35	30	not allowed
ES 20/5000	20	5 +3/-2	20	117	50	30	not allowed

<sup>\*</sup>not designed for permanent use

#### **MATERIAL**

Solid stainless steel side plates with perforated mounting brackets, material 1.4301 (alloy 304). Flexible high quality elastomeric insert, long wearing, weather resistant, temperature resistant (-30°C to + 120°C), extensively resistant to oils, acids and bitumen.

Other heights on request

Production length: 3 m, ES 20/2000: 2 m Standard colours: black, grey Installation instructions: page 38–39

All profiles are available as corner version E3 and E4.

#### Special version for hospitals

Series **ESG 20/...** with smooth elastomeric insert (surface without grooves).

Total movement 2 mm +/- 1 mm

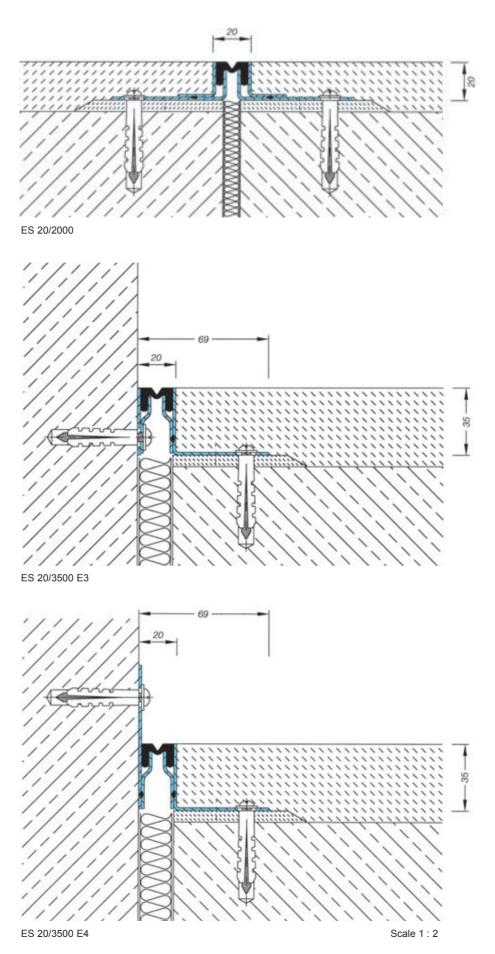
Standard colour: grey



## **SERIES ES 20/... SOLID STAINLESS STEEL**

FOR WALLS AND FLOORS, RESISTANT TO AGGRESSIVE MEDIA

### .MIGUA\_






## **SERIES ES 33/... SOLID STAINLESS STEEL**

FOR WALLS AND FLOORS, RESISTANT TO AGGRESSIVE MEDIA

### MIGUA \_\_\_\_\_

- INSERT REPLACEABLE AT ANY TIME
- SECURE FIXING BY PERFORATED MOUNTING BRACKETS
- **PROFILE ABSORBS SETTLEMENTS**
- RESISTANT TO AGGRESSIVE MEDIA



#### TECHNICAL DATA

Profile	Joint width max. mm	Total movement mm	Visible width of profile mm	Total width of profile mm	Installation height mm	*Load capacity private cars + lorries (DIN 1072) kN	Load capacity fork lift trucks (DIN 1055) kN
ES 33/1500	30	10 +/-5	33	137	15	30	not allowed
ES 33/3500	30	10 +/-5	33	111	35	30	not allowed
ES 33/5000	30	10 +/-5	33	111	50	30	not allowed

\*not designed for permanent use

### **MATERIAL**

Solid stainless steel side plates with perforated mounting brackets, material 1.4301 (alloy 304).

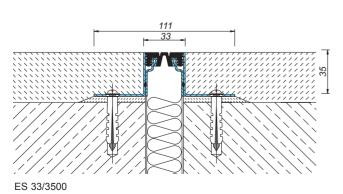
Flexible high quality elastomeric insert, long wearing, weather resistant, temperature resistant (-30°C to + 120°C), extensively resistant to oils, acids and bitumen.

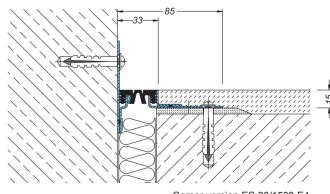
Other heights on request

Production length: 3 m, ES 33/1500: 2 m Standard colours: black, grey, beige, brown Installation instructions: page 38–39

All profiles are available as corner version E3 and E4.

Also available with special insert as ES 39/... Standard colours: black, grey, beige Total movement 14 mm +/- 7 mm





Scale 1:3

Corner version ES 33/1500 E4

### SERIES ESG 33/... SOLID STAINLESS STEEL

FOR HOSPITALS, RESISTANT TO AGGRESSIVE MEDIA

### MIGUA \_\_\_

- SMOOTH VISIBLE SURFACE
- ANTIBACTERIAL AND PHYSIOLOGICALLY SAFE
- INSERT REPLACEABLE AT ANY TIME
- SECURE FIXING BY PERFORATED MOUNTING BRACKETS
- **PROFILE ABSORBS SETTLEMENTS**
- RESISTANT TO AGGRESSIVE MEDIA



TECHNICAL DA	ΔΤΑ

Profile	Joint width max. mm	Total movement mm	Visible width of profile mm	Total width of profile mm	Installation height mm	* Load capacity private cars + lorries (DIN 1072) kN	Load capacity fork lift trucks (DIN 1055) kN
ESG 33/1500	30	6 +/-3	33	137	15	30	not allowed
ESG 33/3500	30	6 +/-3	33	111	35	30	not allowed
ESG 33/5000	30	6 +/-3	33	111	50	30	not allowed

<sup>\*</sup>not designed for permanent use

### **MATERIAL**

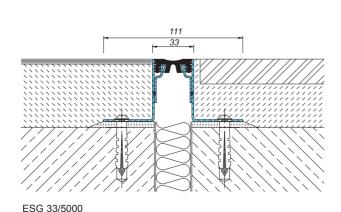
Solid stainless steel side plates with perforated mounting brackets, material 1.4301 (alloy 304). Flexible high quality elastomeric insert, long wearing, weather resistant, temperature resistant (-30°C to + 120°C), extensively resistant to oils, acids and bitumen. Insert with smooth visible surface (no grooves).

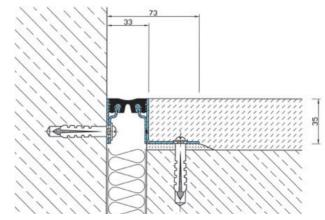
### Other heights on request

Production length: 3 m, ESG 33/1500: 2 m Standard colours: black, grey, beige, brown Installation instructions: page 38–39

All profiles are available in corner version E3 and E4.

Also available with special insert as **ESG 39**/... for max. joint width 35 mm. Total movement **6 mm +/- 3 mm**. Standard colours: black, grey, beige





Scale 1:3 Corner version ESG 33/3500 E3




### SERIES ES 60/... SOLID STAINLESS STEEL

FOR HEAVY DUTY FLOORS. RESISTANT TO AGGRESSIVE MEDIA

### MIGUA \_\_\_

- INSERT REPLACEABLE AT ANY TIME
- HIGH LOAD RESISTANCE
  OF THE INSERT DUE TO CENTRAL
  SUPPORT FROM BELOW
- SUITABLE FOR HIGH LOADS
- POSITIVE CONNECTION
  OF PRODUCTION LENGTHS
  BY USE OF CONNECTING
  PIECES



#### TECHNICAL DATA

Profile	Joint width max.	Total movement mm	Visible width of profile mm	Total width of profile mm	Installation height mm	Load capacity lorries (DIN 1072) kN	Load capacity fork lift trucks (DIN 1055) kN	Load capacity solid plastic tyres kg/mm width of wheel
ES 60/1900	40	16 +10/-6	60	160	19	90	35	not allowed

#### **MATERIAL**

Solid stainless steel side plates with perforated mounting brackets, material 1.4401 (alloy 316). Flexible high quality elastomeric insert, long wearing, weather resistant, temperature resistant (-30°C to + 120°C), extensively resistant to oils, acids and bitumen.

Production length: 4 m Standard colours: black, grey Installation instructions: page 39 All profiles are available as corner version E1, E3 and E4.

### Special version for hospitals

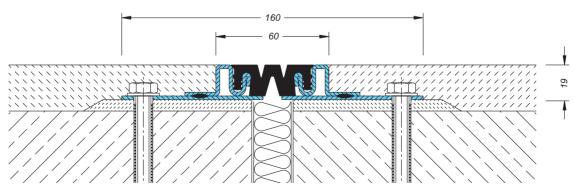
Profile ESG 60/1900 with smooth elastomeric insert (surface without grooves).

Antibacterial and physiologically safe.

Total movement 8 mm +/- 4 mm

Standard colour: grey

(see drawing on page 14)



ES 60/1900 Scale 1 : 2




### SERIES ES 60/... SOLID STAINLESS STEEL

FOR HEAVY DUTY FLOORS. RESISTANT TO AGGRESSIVE MEDIA

### MIGUA \_\_\_\_

- INSERT REPLACEABLE AT ANY TIME
- HIGH LOAD RESISTANCE
  OF THE INSERT DUE TO CENTRAL
  SUPPORT FROM BELOW
- **SUITABLE FOR HIGH LOADS**
- POSITIVE CONNECTION
  OF PRODUCTION LENGTHS
  BY USE OF CONNECTING PIECES
- ANTIBACTERIAL AND PHYSIO-LOGICALLY SAFE (ESG 60/...)



#### TECHNICAL DATA

Profile	Joint width max. mm	Total movement mm	Visible width of profile mm	Total width of profile mm	Installation height mm	Load capacity lorries (DIN 1072) kN	Load capacity fork lift trucks (DIN 1055) kN	Load capacity solid plastic tyres kg/mm width of wheel
ES 60/3500	50	16 +10/-6	60	152	37	90	35	not allowed
ES 60/4500	50	16 +10/-6	60	152	45	90	35	not allowed
ES 60/5500	50	16 +10/-6	60	152	55	90	35	not allowed

#### **MATERIAL**

Solid stainless steel side plates with perforated mounting brackets, material 1.4401 (alloy 316). Flexible high quality elastomeric insert, long wearing, weather resistant, temperature resistant (-30°C to + 120°C), extensively resistant to oils, acids and bitumen.

#### Other heights on request

Production length: 4 m
Standard colours: black, grey
Installation instructions: page 39
All profiles are available as corner version E1, E3 and E4.

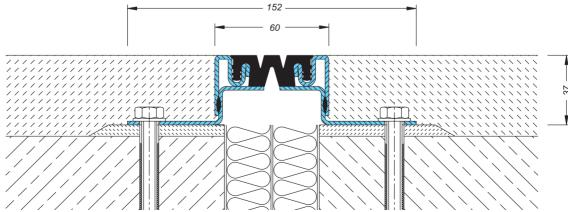
#### Special version for hospitals

Profile ESG 60/3500, ESG 60/4500 and ESG 60/5500 with smooth elastomeric insert (surface without grooves).

Total movement 8 mm +/- 4 mm

Standard colour: grey

(see photo above)



ES 60/3500 Scale 1 : 2



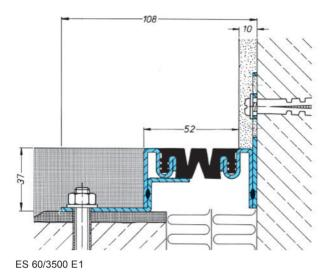
## SERIES ES 60/... SOLID STAINLESS STEEL

FOR HEAVY DUTY FLOORS, RESISTANT TO AGGRESSIVE MEDIA

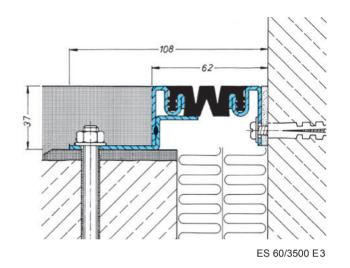
### MIGUA\_

### **CORNER-VERSIONS**

SERIES ES 60/... E1 for plaster

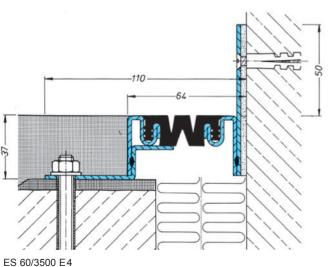


SERIES ES 60/... E3 with fixing plate downwards

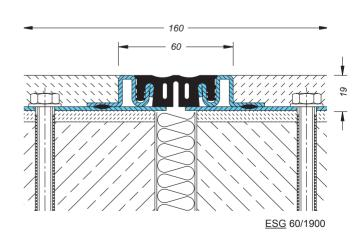


Scale 1:2

SERIES ES 60/... E4 for surface fixing



SERIES <u>ESG</u> 60/... Special version for hospitals



Scale 1:2




### SERIES FP 55/...

FOR WALLS AND FLOORS

### MIGUA \_\_\_

- INSERT REPLACEABLE AT ANY TIME
- POSITIVE CONNECTION OF PRODUCTION LENGTHS BY **USE OF CONNECTING PIECES**
- **PROFILE ABSORBS SETTLEMENTS**
- **MOVEMENT CAPACITY 16 MM**
- FOR JOINT WIDTHS UP TO 50 MM



#### TECHNICAL DATA

Profile	Joint width max. mm	Total movement mm	Visible width of profile mm	Total width of profile mm	Installation height mm	Load capacity private cars kN	*Load capacity lorries (DIN 1072) kN	Load capacity fork lift trucks (DIN 1055) kN
FP 55/2000	50	16 +/-8	55	150	20	30	300	not allowed
FP 55/2500	50	16 +/-8	55	150	25	30	300	not allowed
FP 55/3500	50	16 +/-8	55	150	35	30	300	not allowed
FP 55/5000	50	16 +/-8	55	150	50	30	300	not allowed
FP 55/7500	50	16 +/-8	55	150	75	30	300	not allowed

Larger installation heights on request

\*not designed for permanent use

#### **MATERIAL**

Aluminium side plates with perforated mounting brackets.

Flexible high quality elastomeric insert, long wearing, weather resistant, temperature resistant (-30°C to + 120°C), extensively resistant to oils, acids and bitumen.

Production length: 4 m, Standard colours: black, grey, light beige Corner versions: page 36–37 Installation instructions: page 39

For installation in asphalt, please ask for our technical advice.

Profiles are also available as FK 55/... , insert with 3 mm upstand. Series FK 55/...

Production length: 4 m Standard colour: black Upstand: 3 mm

150

FP 55/3500 Scale 1:2




### **SERIES FP 55/... 4S**

FOR WALLS AND FLOORS

### MIGUA\_

- INSERT REPLACEABLE AT ANY TIME
- POSITIVE CONNECTION
   OF PRODUCTION LENGTHS BY
   USE OF CONNECTING PIECES
- **PROFILE ABSORBS SETTLEMENTS**
- **MOVEMENT CAPACITY 22 MM**
- FOR JOINT WIDTHS UP TO 58 MM



#### TECHNICAL DATA

Profile	Joint width max. mm	Total movement mm	Visible width of profile mm	Total width of profile mm	Installation height mm	Load capacity private cars kN	*Load capacity lorries (DIN 1072) kN	Load capacity fork lift trucks (DIN 1055) kN
FP 55/2000-4S	58	22 +/-11	63	158	20	30	300	not allowed
FP 55/2500-4S	58	22 +/-11	63	158	25	30	300	not allowed
FP 55/3500-4S	58	22 +/-11	63	158	35	30	300	not allowed
FP 55/5000-4S	58	22 +/-11	63	158	50	30	300	not allowed
FP 55/7500-4S	58	22 +/-11	63	158	75	30	300	not allowed

Larger installation heights on request

\*not designed for permanent use

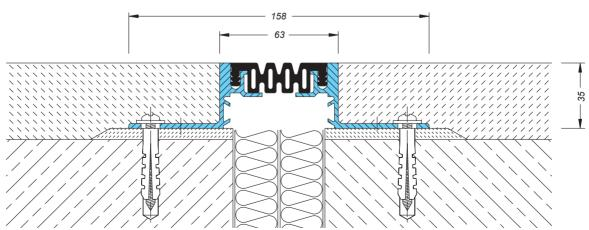
#### **MATERIAL**

Aluminium side plates with perforated mounting brackets.

Flexible high quality elastomeric insert, long wearing, weather resistant, temperature resistant (-30°C to + 120°C), extensively resistant to oils, acids and bitumen.

Production length: 4 m, Standard colours: black, grey, beige Corner versions: page 36–37 Installation instructions: page 39

For installation in asphalt, please ask for our technical advice.



FP 55/3500 4S Scale 1 : 2




### SERIES FPG 55/... WITH SMOOTH INSERT

FOR FLOORS WITH HYGIENIC REQUIREMENTS

### \_\_\_MIGUA\_\_\_

- INSERT REPLACEABLE AT ANY TIME
- POSITIVE CONNECTION
   OF PRODUCTION LENGTHS BY
   USE OF CONNECTING PIECES
- **PROFILE ABSORBS SETTLEMENTS**
- **SMOOTH VISIBLE SURFACE**
- FOR JOINT WIDTHS UP TO 50 MM
- ANTIBACTERIAL AND PHYSIOLOGICALLY SAFE



#### TECHNICAL DATA

Profile	Joint width max. mm	Total movement mm	Visible width of profile mm	Total width of profile mm	Installation height mm	Load capacity private cars kN	*Load capacity lorries (DIN1072) kN	Load capacity fork lift trucks (DIN 1055) kN
FPG 55/2000	50	8 +/-4	55	150	20	30	300	not allowed
FPG 55/2500	50	8 +/-4	55	150	25	30	300	not allowed
FPG 55/3500	50	8 +/-4	55	150	35	30	300	not allowed
FPG 55/5000	50	8 +/-4	55	150	50	30	300	not allowed
FPG 55/7500	50	8 +/-4	55	150	75	30	300	not allowed

Larger installation heights on request

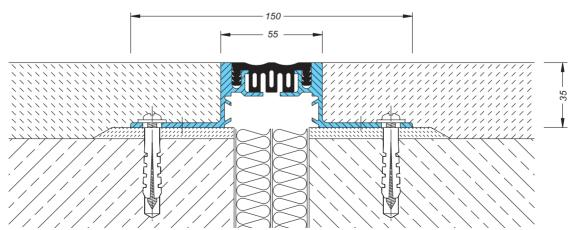
\*not designed for permanent use

#### **MATERIAL**

Aluminium side plates with perforated mounting brackets. Flexible high quality elastomeric insert, long wearing, weather resistant, temperature resistant (-30°C to + 120°C), extensively resistant to oils, acids and bitumen.

Production length: 4 m Standard colours: black, grey Corner versions: page 36–37 Installation instructions: page 39

For installation in asphalt, please ask for our technical advice.




FPG 55/3500 Scale 1 : 2



## SERIES FP 55/... MS WITH CAPPINGS MADE OF BRASS SERIES FP 55/... NI WITH CAPPINGS MADE OF STAINLESS STEEL

### \_\_\_\_MIGUA\_

- INSERT REPLACEABLE AT ANY TIME
- POSITIVE CONNECTION
  OF PRODUCTION LENGTHS BY
  STAGGERING THE JOINTS
- SOLID CONSTRUCTION
- MOVEMENT CAPACITY UP TO 22 MM
- FOR JOINT WIDTHS UP TO 58 MM



\* not designed for permanent use

#### TECHNICAL DATA

Profile	Joint width max. mm	Total movement mm	Visible width of profile mm	Total width of profile mm	Installation height mm	Load capacity private cars kN	*Load capacity lorries (DIN 1072) kN	*Load capacity fork lift trucks (DIN 1055) kN
FP 55/2100 MS or NI	50	16 +/-8	57	150	21	30	300	not allowed
FP 55/2600 MS or NI	50	16 +/-8	57	150	26	30	300	not allowed
FP 55/3600 MS or NI	50	16 +/-8	57	150	36	30	300	not allowed
FP 55/5100 MS or NI	50	16 +/-8	57	150	51	30	300	not allowed
FP 55/7600 MS or NI	50	16 +/-8	57	150	76	30	300	not allowed

Larger installation heights on request

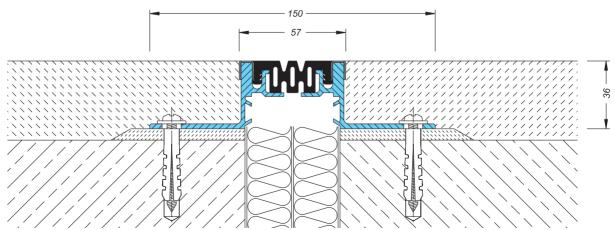
### **MATERIAL**

Aluminium side plates with perforated mounting brackets. The parts remaining visible after installation have a rolled-on U-profile made of stainless steel (NI) or brass (MS). Flexible high quality elastomeric insert, long wearing, weather resistant, temperature resistant (-30°C to + 120°C), extensively resistant to oils, acids and bitumen.

Production length: 4 m Standard colours: black, grey Corner versions: page 36–37 Installation instructions: page 39

For installation in asphalt, please ask for our technical advice.

All profiles also available with special insert "4 S". Max. joint width 58 mm. Total movement 22 mm +/- 11 mm. Visible width 65 mm. Standard colours: black, grey



FP 55/3600 NI Scale 1 : 2




### SERIES FP 60/...

#### FOR HEAVY DUTY FLOORS

### MIGUA\_\_\_

- INSERT REPLACEABLE AT ANY TIME
- POSITIVE CONNECTION
  OF PRODUCTION LENGTHS BY
  STAGGERING THE JOINTS
- SOLID CONSTRUCTION
- **MOVEMENT CAPACITY 16 MM**
- FOR JOINT WIDTHS UP TO 50 MM
- ANTIBACTERIAL AND PHYSIO-LOGICALLY SAFE (FPG 60/...)



#### TECHNICAL DATA

Profile	Joint width max. mm	Total movement mm	Visible width of profile mm	Total width of profile mm	Installation height mm	Load capacity private cars kN	Load capacity lorries (DIN 1072) kN	Load capacity fork lift trucks (DIN 1055) kN
FP 60/3000	50	16 +10/-6	63	197	30	30	300	35
FP 60/4000	50	16 +10/-6	63	197	40	30	300	35
FP 60/5000	50	16 +10/-6	63	197	50	30	300	35
FP 60/6500	50	16 +10/-6	63	197	65	30	300	35
FP 60/7500	50	16 +10/-6	63	197	75	30	300	35
FP 60/8500	50	16 +10/-6	63	197	85	30	300	35

Larger installation heights on request

#### **MATERIAL**

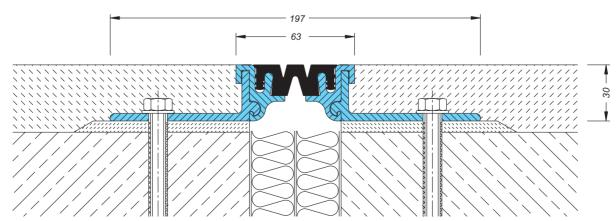
Aluminium side plates with perforated aluminium mounting brackets.

Flexible high quality elastomeric insert, long wearing, weather resistant, temperature resistant (-30°C to + 120°C), extensively resistant to oils, acids and bitumen.

Production length: 4 m, standard colours: black, grey Corner versions: page 36-37, installation instructions: page 39

Also available in special version FPG 60/... with smooth insert. Standard colour: grey. Total movement 8 mm +/-4 mm

For installation in asphalt, please ask for our technical advice.



FP 60/3000 Scale 1 : 2



## SERIES FP 60/... MS WITH CAPPINGS MADE OF BRASS SERIES FP 60/... NI WITH CAPPINGS MADE OF STAINLESS STEEL

### \_\_\_MIGUA\_

- INSERT REPLACEABLE AT ANY TIME
- POSITIVE CONNECTION
  OF PRODUCTION LENGTHS BY
  STAGGERING THE JOINTS
- SOLID CONSTRUCTION
- **MOVEMENT CAPACITY 20 MM**
- FOR JOINT WIDTHS UP TO 50 MM



#### TECHNICAL DATA

Profile	Joint width max. mm	Total movement mm	Visible width of profile mm	Total width of profile mm	Installation height mm	Load capacity private cars kN	*Load capacity lorries (DIN 1072) kN	*Load capacity fork lift trucks (DIN 1055) kN
FP 60/ 4500 MS or NI	50	20 +/-10	60	192	45	30	300	35
FP 60/ 5500 MS or NI	50	20 +/-10	60	192	55	30	300	35
FP 60/ 6500 MS or NI	50	20 +/-10	60	192	65	30	300	35
FP 60/ 8000 MS or NI	50	20 +/-10	60	192	80	30	300	35
FP 60/ 9000 MS or NI	50	20 +/-10	60	192	90	30	300	35
FP 60/10000 MS or NI	50	20 +/-10	60	192	100	30	300	35

Larger installation heights on request

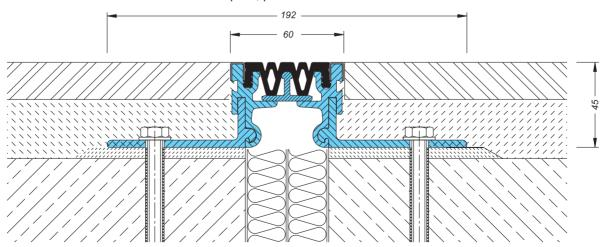
\*not designed for permanent use

#### **MATERIAL**

Aluminium side plates with perforated mounting brackets. The parts remaining visible after installation have a rolled-on U-profile made of stainless steel (NI) or brass (MS). Flexible high quality elastomeric insert, long wearing, weather resistant, temperature resistant (-30°C to + 120°C), extensively resistant to oils, acids and bitumen.

Production length: 4 m Standard colours: black Corner versions: page 36–37 Installation instructions: page 39

For installation in asphalt, please ask for our technical advice.



FP 60/4500 NI Scale 1 : 2




### SERIES FP 70/...

#### FOR WALLS AND FLOORS

### MIGUA \_\_\_

- INSERT REPLACEABLE AT ANY TIME
- POSITIVE CONNECTION
  OF PRODUCTION LENGTHS BY
  STAGGERING THE JOINTS
- PERFORATED MOUNTING BRACKETS
- **MOVEMENT CAPACITY 25 MM**
- FOR JOINT WIDTHS UP TO 70 MM
- ANTIBACTERIAL AND PHYSIO-LOGICALLY SAFE (FPG 70/...)



#### TECHNICAL DATA

Profile	Joint width max. mm	Total movement mm	Visible width of profile mm	Total width of profile mm	Installation height mm	Load capacity private cars kN	*Load capacity lorries (DIN 1072) kN	Load capacity fork lift trucks (DIN 1055) kN
FP 70/2100	70	25 +16/-9	76	210	21	30	300	not allowed
FP 70/3000	70	25 +16/-9	76	210	30	30	300	not allowed
FP 70/4000	70	25 +16/-9	76	210	40	30	300	not allowed
FP 70/5000	70	25 +16/-9	76	210	50	30	300	not allowed
FP 70/6500	70	25 +16/-9	76	210	65	30	300	not allowed
FP 70/7500	70	25 +16/-9	76	210	75	30	300	not allowed
FP 70/8500	70	25 +16/-9	76	210	85	30	300	not allowed

Larger installation heights on request

#### **MATERIAL**

Aluminium side plates with perforated mounting brackets.

Flexible high quality elastomeric insert, long wearing, weather resistant,temperature resistant (-30°C to + 120°C), extensively resistant to oils, acids and bitumen.

Production length: 4 m, standard colours: black, grey Corner versions: page 36–37, installation instructions: page 39

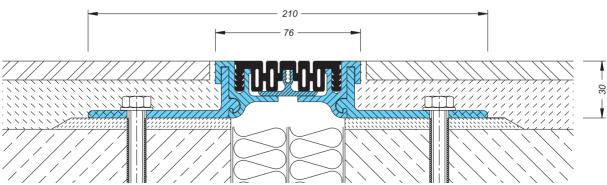
For installation in asphalt, please ask for our technical advice.

#### Special version for hospitals

Series **FPG 70/...** with smooth elastomeric insert (surface without grooves).

Total movement 12 mm +/- 6 mm

Standard colour: grey



FP 70/3000 Scale 1 : 2




\*not designed for permanent use

### SERIES FP 70/...NI WITH CAPPINGS MADE OF STAINLESS STEEL

### MIGUA \_\_\_\_\_

- INSERT REPLACEABLE AT ANY TIME
- POSITIVE CONNECTION
  OF PRODUCTION LENGTHS BY
  STAGGERING THE JOINTS
- PERFORATED MOUNTING BRACKETS
- **MOVEMENT CAPACITY 25 MM**
- FOR JOINT WIDTHS UP TO 70 MM



TE	CH	NI	CA	ם ו	ΔΤ	-Δ

Profile	Joint width max. mm	Total movement mm	Visible width of profile mm	Total width of profile mm	Installation height mm	Load capacity private cars kN	*Load capacity lorries (DIN 1072) kN	Load capacity fork lift trucks (DIN 1055) kN
FP 70/2200 NI	70	25 +16/-9	78	210	22	30	300	not allowed
FP 70/3000 NI	70	25 +16/-9	78	210	31	30	300	not allowed
FP 70/4000 NI	70	25 +16/-9	78	210	41	30	300	not allowed
FP 70/5000 NI	70	25 +16/-9	78	210	51	30	300	not allowed
FP 70/6500 NI	70	25 +16/-9	78	210	66	30	300	not allowed
FP 70/7500 NI	70	25 +16/-9	78	210	76	30	300	not allowed
FP 70/8500 NI	70	25 +16/-9	78	210	86	30	300	not allowed

Larger installation heights on request

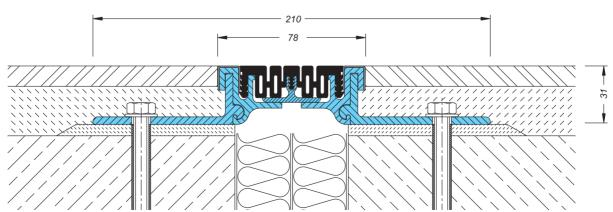
\*not designed for permanent use

#### **MATERIAL**

Aluminium side plates with perforated mounting brackets. The parts remaining visible after installation have a rolled-on U-profile made of stainless steel (NI). Flexible high quality elastomeric insert, long wearing, weather resistant, temperature resistant (-30°C to + 120°C), extensively resistant to oils, acids and bitumen.

Production length: 4 m, standard colours: black Corner versions: page 36–37, installation instructions: page 39

For installation in asphalt, please ask for our technical advice.




FP 70/3000 NI Scale 1 : 2



### SERIES FP 100/...NI WITH CAPPINGS MADE OF STAINLESS STEEL

### MIGUA \_\_\_\_\_

- INSERT REPLACEABLE AT ANY TIME
- POSITIVE CONNECTION
  OF PRODUCTION LENGTHS BY
  STAGGERING THE JOINTS
- PROFILE ABSORBS SETTLEMENTS
- **MOVEMENT CAPACITY 30 MM**
- FOR JOINT WIDTHS UP TO 90 MM



#### TECHNICAL DATA

Profile	Joint width max. mm	Total movement mm	Visible width of profile mm	Total width of profile mm	Installation height mm	Load capacity private cars kN	*Load capacity lorries (DIN 1072) kN	Load capacity fork lift trucks (DIN 1055) kN
FP 100/2200 NI	90	30 +/-15	102	234	22	30	300	not allowed
FP 100/3000 NI	90	30 +/-15	102	234	31	30	300	not allowed
FP 100/4000 NI	90	30 +/-15	102	234	41	30	300	not allowed
FP 100/5000 NI	90	30 +/-15	102	234	51	30	300	not allowed
FP 100/6500 NI	90	30 +/-15	102	234	66	30	300	not allowed
FP 100/7500 NI	90	30 +/-15	102	234	76	30	300	not allowed
FP 100/8500 NI	90	30 +/-15	102	234	86	30	300	not allowed

Larger installation heights on request

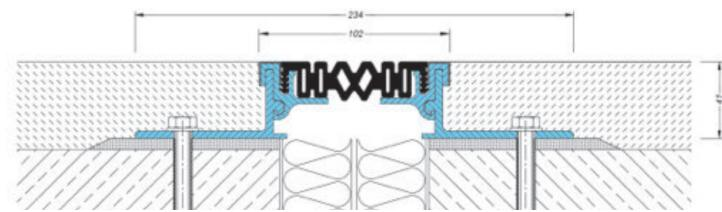
\*not designed for permanent use

#### **MATERIAL**

Aluminium side plates with perforated mounting brackets. The parts remaining visible after installation have a rolled-on U-profile made of stainless steel (NI). Flexible high quality elastomeric insert, long wearing, weather resistant, temperature resistant (-30°C to + 120°C), extensively resistant to oils, acids and bitumen.

Production length: 4 m, standard colours: black, grey Corner versions: page 36–37, installation instructions: page 39

For installation in asphalt, please ask for our technical advice.



FP 100/4000 NI Scale 1 : 2




### SERIES FPO 116/...

#### FOR FLOORS WITH LARGE MOVEMENTS

### MIGUA \_\_\_\_\_

- INSERT REPLACEABLE AT ANY TIME
- POSITIVE CONNECTION
  OF PRODUCTION LENGTHS BY
  STAGGERING THE JOINTS
- PROFILE ABSORBS SETTLEMENTS
- **MOVEMENT CAPACITY 30 MM**
- FOR JOINT WIDTHS UP TO 105 MM



#### TECHNICAL DATA

Profile	Joint width max. mm	Total movement mm	Visible width of profile mm	Total width of profile mm	Installation height mm	Load capacity private cars kN	*Load capacity lorries (DIN1072) kN	Load capacity fork lift trucks (DIN 1055) kN
FPO 116/3000	105	30 +/-15	116	249	30	30	300	not allowed
FPO 116/4000	105	30 +/-15	116	249	40	30	300	not allowed
FPO 116/5000	105	30 +/-15	116	249	50	30	300	not allowed
FPO 116/6500	105	30 +/-15	116	249	65	30	300	not allowed
FPO 116/7500	105	30 +/-15	116	249	75	30	300	not allowed
FPO 116/8500	105	30 +/-15	116	249	85	30	300	not allowed

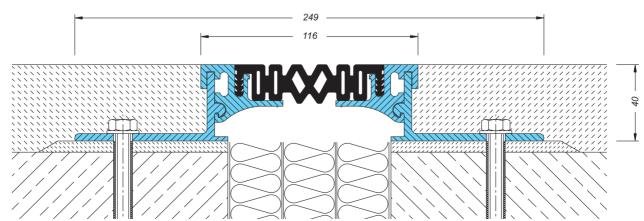
Larger installation heights on request

### MATERIAL

Aluminium side plates with perforated mounting brackets.
Flexible high quality elastomeric insert, long wearing, weather resistant, temperature resistant (-30°C to + 120°C), extensively resistant to oils, acids and bitumen.

Production length: 4 m, standard colours: black, grey Corner versions: page 36–37 Installation instructions: page 39

For installation in asphalt, please ask for our technical advice.



FPO 116/4000 Scale 1 : 2




<sup>\*</sup> not designed for permanent use

### **SERIES FP 135/...**

#### FOR FLOORS WITH EXTREMELY WIDE JOINTS

### MIGUA \_\_\_

- INSERT REPLACEABLE AT ANY TIME
- POSITIVE CONNECTION
  OF PRODUCTION LENGTHS BY
  STAGGERING THE JOINTS
- SOLID CONSTRUCTION
- **MOVEMENT CAPACITY 34 MM**
- FOR JOINT WIDTHS UP TO 120 MM
- ANTIBACTERIAL AND PHYSIO-LOGICALLY SAFE (FPG 135/...)



#### TECHNICAL DATA

Profile	Joint width max. mm	Total movement mm	Visible width of profile mm	Total width of profile mm	Installation height mm	*Load capacity lorries (DIN1072) kN	*Load capacity fork lift trucks (DIN1055) kN
FP 135/3000	120	34 +/-17	140	275	30	30	not allowed
FP 135/4000	120	34 +/-17	140	275	40	30	not allowed
FP 135/5000	120	34 +/-17	140	275	50	30	not allowed
FP 135/6500	120	34 +/-17	140	275	65	30	not allowed
FP 135/7500	120	34 +/-17	140	275	75	30	not allowed
FP 135/8500	120	34 +/-17	140	275	85	30	not allowed

Larger installation heights on request

\*not designed for permanent use

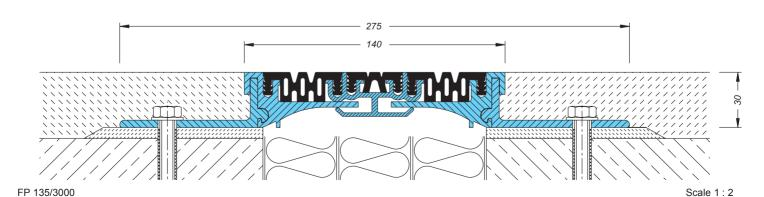
### MATERIAL

Aluminium side plates with perforated mounting brackets.
Flexible high quality elastomeric insert, long wearing, weather resistant, temperature resistant (-30°C to + 120°C), extensively resistant to oils, acids and bitumen.

Production length: 4 m, standard colours: black, grey, light beige Corner versions: page 36–37 Installation instructions: page 39

Also available in special version **FPG 135/...** with smooth insert. Standard colour: grey, black. Total movement 16 mm +/-8 mm

For installation in asphalt, please ask for our technical advice.






### SERIES ESF 8/... ES - STAINLESS STEEL • ESF 9/... ZK - ALUMINIUM

FOR FLOORS WITH CONTRACTION JOINTS AND SOUND INSULATION

### MIGUA\_

- SECURE FIXING IN SCREED BY PERFORATED MOUNTING BRACKETS
- EXTRA SOUND INSULATION
  CAN BE OBTAINED BY INSTALLING
  INSULATION MATERIAL AS A
  JOINT FILLER
- VISIBLE WIDTH OF PROFILE 8 MM ONLY (STAINLESS STEEL) 9 MM ONLY (ALUMINIUM)



#### TECHNICAL DATA

Profile	Joint width max.	Total movement	Visible width of profile	Total width of profile	Installation height	Load capacity lorries	Load capacity fork lift trucks
STAINLESS STEEL	mm	mm	mm .	mm .	mm	(DIN 1072) kN	(DIN 1055) kN
ESF 8/30 ES	5	2 +/-1	8	85	30	300	35
ESF 8/35 ES	5	2 +/-1	8	85	35	300	35
ESF 8/40 ES	5	2 +/-1	8	85	40	300	35
ESF 8/50 ES	5	2 +/-1	8	85	50	300	35
ALUMINIUM							
ESF 9/30 ZK	5	2 +/-1	9	85	30	300	35
ESF 9/40 ZK	5	2 +/-1	9	85	40	300	35
ESF 9/50 ZK	5	2 +/-1	9	85	50	300	35

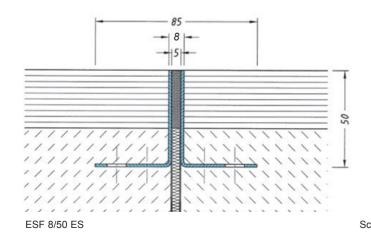
#### **MATERIAL**

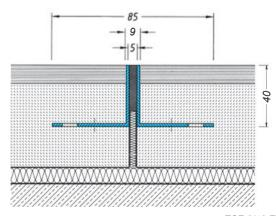
Solid stainless steel side plates, material 1.4301 (alloy 304) respectively aluminium side plates with perforated mounting brackets, Flexible (cellular rubber) insert

Production length: 3 m Standard colour: grey, Special colour: black

Installation instructions: page 38

### Other heights and dimensions on request





Scale 1: 2 ESF 9/40 ZK



### SERIES ESF 22/...NI WITH CAPPINGS MADE OF STAINLESS STEEL

FOR CONTRACTION JOINTS IN HEAVY DUTY FLOORS

### MIGUA \_\_\_\_

- HIGH LOAD RESISTANCE SOLID CONSTRUCTION
- SECURE FIXING IN SCREED BY PERFORATED MOUNTING BRACKETS
- POSITIVE CONNECTION OF PRODUCTION LENGTH BY MEANS OF SLIDE-IN ANCHORS



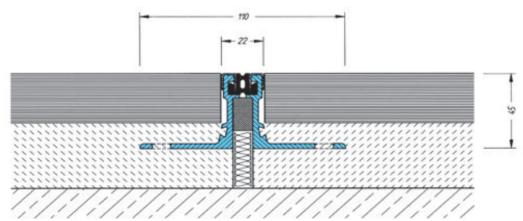
#### TECHNICAL DATA

Profile	Joint width max. mm	Total movement mm	Visible width of profile mm	Total width of profile mm	Installation height mm	Load capacity lorries (DIN 1072) kN	Load capacity fork lift trucks (DIN 1055) kN	Load capacity solid plastic tyres kg/mm width of wheel
ESF 22/18 Ni	12	4 +/-2	22	110	18	600	130	11
ESF 22/30 Ni	12	4 +/-2	22	110	30	600	130	11
ESF 22/45 Ni	12	4 +/-2	22	110	45	600	130	11
ESF 22/60 Ni	12	4 +/-2	22	110	60	600	130	11

#### **MATERIAL**

Aluminium side plates with perforated aluminium mounting brackets
The aluminium surfaces remaining visible after installation are provided with
a rolled-on "U" shaped protection profile made of stainless steel
Flexible high quality elastomeric insert, long wearing, weather resistant, temperature resistant (-30°C to +120°C),
extensively resistant to oils, acids and bitumen

Production length: 4 m Standard colours: black, grey



ESF 22/45 NI Scale 1 : 2



## SERIES FN(G) 20/12, FKN 20/12, FTN 20/12

FOR FLOORS - SURFACE FIXING

### MIGUA\_

- INSERT REPLACEABLE AT ANY TIME
- PROFILE FKN 20/12 3 MM HIGH UPSTAND CAN BE WELDED TO PVC-COVERINGS
- PROFILE FTN 20/12 5 MM HIGH UPSTAND HIGH QUALITY ELASTOMERIC INSERT IN CONJUNCTION WITH CARPETS
- PROFILE FNG 20/12 WITH SMOOTH INSERT



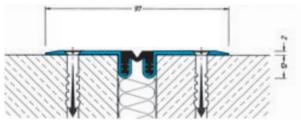
#### TECHNICAL DATA

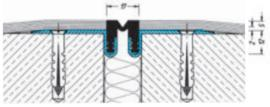
Profil	for PVC coverings mm thickness	for carpets mm thickness	Joint width min. mm	Total movement mm	Visible width of Profile mm	Installation Depth mm	Thickness of alu side plates mm	Load capacity mm
FN 20/12	_	-	20	5 +3/-2	97	12	2	Pedestrians,
FKN 20/12	3	_	20	5 +3/-2	17	12	2	light vehicles
FTN 20/12	-	5	20	5 +3/-2	17	12	2	on request
FNG 20/12	_	_	20	2 +1/-1	97	12	2	

#### **MATERIAL**

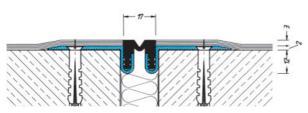
Aluminium side plates with flexible high quality elastomeric insert, long wearing, weather resistant, temperature resistant (-30°C to +120°C), extensively resistant to oils, acids and bitumen Profile FKN 20/12 with insert made of modified PVC, can be welded to PVC-coverings

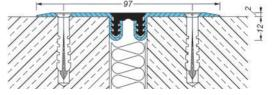
Production length: 4 m Standard colour: grey, FN 20/12 and FTN 20/12 also black Corner versions: page 36





FN 20/12 FTN 20/12





FKN 20/12 Scale 1 : 2 FNG 20/12



## SERIES FN(G) 35/15, FKN 35/15, FTN 35/15, FN(G) 41/15

FOR FLOORS - SURFACE FIXING

### MIGUA\_

- INSERT REPLACEABLE AT ANY TIME
- PROFILE FKN 35/15 3 MM HIGH UPSTAND CAN BE WELDED TO PVC-COVERINGS
- PROFILE FTN 35/15 5 MM HIGH UPSTAND HIGH QUALITY ELASTOMERIC INSERT IN CONJUNCTION WITH CARPETS
- PROFILES FNG 35/15 AND FNG 41/15
  WITH SMOOTH INSERT



#### TECHNICAL DATA

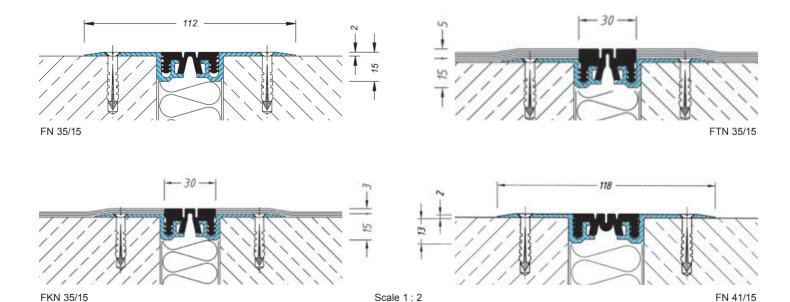
Profile	for PVC- coverings mm thickness	for carpets mm thickness	Joint width min. mm	Total movement mm	Visible width of Profile mm	Installation depth mm	Thickness of- alu side plates mm	Load capacity
FN 35/15	_	_	35	10 +/-5	112	13	2	Pedestrians,
FKN 35/15	3	_	35	10 +/-5	30	13	2	light vehicles
FTN 35/15	_	5	35	10 +/-5	30	13	2	on request
FNG 35/15	_	_	35	6 +/-3	112	13	2	
FN 41/15	_	_	41	14 +/-7	118	13	2	
FNG 41/15	_	_	41	6 +/-3	118	13	2	

#### **MATERIAL**

Aluminium side plates with flexible high quality elastomeric insert,

long wearing, weather resistant, temperature resistant (-30°C to +120°C), extensively resistant to oils, acids and bitumen Profile FKN 35/15 with insert made of modified PVC, can be welded to PVC-coverings

Production length: 4 m
Standard colours: black, grey, beige, brown (not standard for FTN 35/15 and series 41/15)
Corner versions: page 36




## SERIES FN(G) 50/20, FN 58/20, FN 65/20, FN 90/20

FOR FLOORS - SURFACE FIXING

### MIGUA\_

- INSERT REPLACEABLE AT ANY TIME
- PROFILE ABSORBS SETTLEMENTS
- HIGH LOAD RESISTANCE OF FLEXIBLE HIGH QUALITY ELASTOMERIC INSERT DUE TO CENTRE SUPPORT



#### TECHNICAL DATA

Profile	Joint width min. mm	Total movement mm	Width of insert mm	Total width of profile mm	Installation depth mm	Thickness of alu side plates mm	Load capacity
FN 50/20	50	16 +/-8	43	170	16	3	Pedestrians,
FN 58/20	60	22 +/-11	51	178	16	3	light vehicles
FN 65/20	65	25 +16/-9	56	185	18	4	on request
FN 90/20	90	30 +18/-12	80	210	18	4	

#### **MATERIAL**

Aluminium side plates with flexible high quality elastomeric insert,

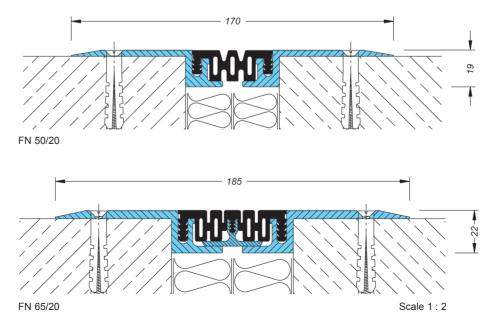
long wearing, weather resistant, temperature resistant (-30°C to +120°C), extensively resistant to oils, acids and bitumen.

Production length: 4 m

Standard colours: black, grey, Profiles FN 50/20 and FN 58/20 additionally beige. Corner versions: page 36-37

The profile FN 50/20 is also available with a 3 mm high upstanding insert as **FKN 50/20** or with a smooth insert as **FNG 50/20** (total movement 8 mm +/- 4 mm).

Standard colours: FKN 50/20 = black, FNG 50/20 = black, grey






### **SERIES FN 110/30**

FOR FLOORS - SURFACE FIXING

### MIGUA \_\_\_\_

- INSERT REPLACEABLE AT ANY TIME
- MOVEMENT CAPACITY UP TO 60 MM
- PROFILE ABSORBS MOVEMENTS IN THREE DIRECTIONS
- **JOINT WIDTH 75 MM**



#### TECHNICAL DATA

Profile	Joint width	Total movement mm	Visible width of profile mm	Total width of profile mm	Installation depth mm	Thickness of alu side plates mm	Load capacity private cars KN
FN 110/30	75	60 +/-30	318	318	40	6,3	35

#### MATERIAL

Aluminium side plates with flexible quality elastomeric insert, long wearing, weather resistant, temperature resistant (-30°C bis +120°C), extensively resistant to oils, acids and bitumen, with insert made of modified MIGUFLEX.

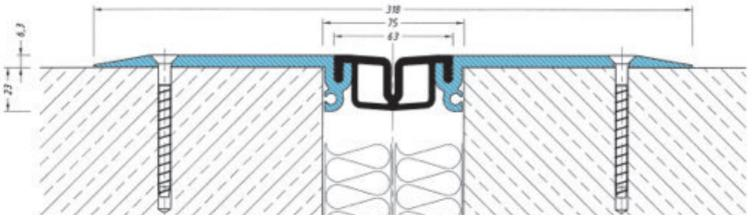
Production length: 4 m Colour: black

Corner version E4 available. Details on request.

#### **Installation Instructions:**

To adjust every slight unevenness the profile has to be glued by Epoxy, e.g.: Reckli-Adhesive EP.

After that the aluminium angles need to be fixed on both sides with stainless steel screws, e.g.: Multi Monti Screws MMS-F 7,5 ES for concrete in a distance of 200 mm each or equal.



FN 110/30 Scale 1 : 2





## **TRANSITIONS**

**EXAMPLES** 


## MIGUA\_


















### SERIES FSN 50/15

FOR FLOORS - SURFACE FIXING

### MIGUA \_\_\_\_

- **VISIBLE SURFACE** WITHOUT ANY GAPS TO AVOID **DIRT ACCUMULATION**
- **PROFILE ABSORBS MOVEMENTS IN THREE DIRECTIONS**
- **GOOD SKID RESISTANCE GIVEN** BY STRIATED SURFACE



#### TECHNICAL DATA

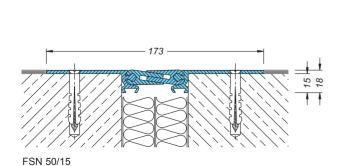
Profile	Joint width min. mm	Total movement mm	Visible width of profile mm	Total width of profile mm	Installation depth mm	Thickness of alu side plates mm	Load capacity
FSN 50/15	55	10 +/- 5	173	173	15	3	Pedestrians, light
							vehicles on request

#### **MATERIAL**

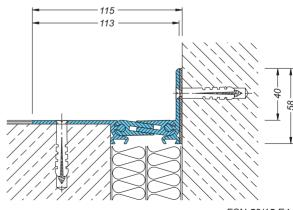
Aluminium cover profiles with striated top surface

Production length: 4 m Colour: aluminium

Also available as FSN 99/20 for joint width 100 mm and total movement 40 mm +/- 20 mm. Details on request.



Scale 1:3



FSN 50/15 E4




### SERIES FS 99/...

FOR FLOORS WITH LARGE MOVEMENTS - ALL-METAL PROFILE TO BE USED BY PRIVATE CARS AND PEDESTRIANS

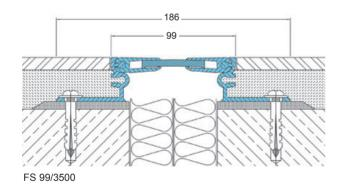
### \_MIGUA\_

- VISIBLE SURFACE WITHOUT ANY GAPS TO AVOID DIRT ACCUMULATION
- SYMMETRICAL TOP VIEW
- **SMOOTH TRANSITION NO-BUMP**
- PROFILE ABSORBS MOVEMENTS IN THREE DIRECTIONS
- GOOD SKID RESISTANCE GIVEN BY STRIATED SURFACE
- **MOVEMENT CAPACITY 40 MM**
- FOR JOINT WIDTHS UP TO 70 MM



#### TECHNICAL DATA

Profile	Joint width max. mm	Total movement mm	Visible width of profile mm	Total width of profile mm	Installation height mm	Load capacity private cars kN	
FS 99/2000	70	40 +/-20	99	186	20	12	
FS 99/3500	70	40 +/-20	99	186	35	12	
FS 99/5000	70	40 +/-20	99	186	50	12	

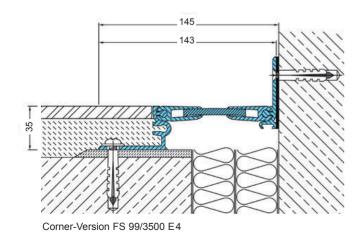


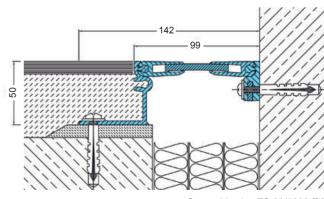
### **MATERIAL**

Aluminium cover profiles with striated top surface and perforated mounting brackets.

Production length: 4 m Colour: aluminium

Installation instructions: page 39





Scale 1:3

Corner-Version FS 99/5000 E3



## **SERIES FS 146/...**

FOR FLOORS WITH LARGE MOVEMENTS - ALL METAL PROFILE TO BE USED BY PRIVATE CARS AND PEDESTRIANS

## MIGUA\_

- VISIBLE SURFACE WITHOUT ANY GAPS TO AVOID DIRT ACCUMULATION
- SYMMETRICAL TOP VIEW
- **SMOOTH TRANSITION NO-BUMP**
- PROFILE ABSORBS MOVEMENTS IN THREE DIRECTIONS
- GOOD SKID RESISTANCE GIVEN BY STRIATED SURFACE
- MOVEMENT CAPACITY 50 MM
- FOR JOINT WIDTHS UP TO 114 MM



TI	FC	н	NI	ICA	L D	Δ	ГΔ

Profile	Joint width max. mm	Total movement mm	Visible width of profile mm	Total width of profile mm	Installation height mm	Load capacity private cars kN
FS 146/2200	114	50 +/-25	146	262	22	12
FS 146/3000	114	50 +/-25	146	262	30	12
FS 146/4200	114	50 +/-25	146	266	42	12
FS 146/5200	114	50 +/-25	146	266	52	12
FS 146/6200	114	50 +/-25	146	266	62	12
FS 146/7700	114	50 +/-25	146	268	77	12
FS 146/8700	114	50 +/-25	146	268	87	12
FS 146/9700	114	50 +/-25	146	268	97	12

Larger installation heights on request

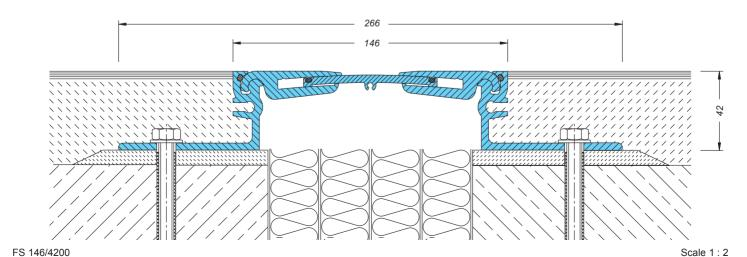
#### **MATERIAL**

Aluminium cover profiles with striated top surface and perforated mounting brackets.

Production length: 4 m Colour: aluminium

Installation instructions: page 39

Corner Versions E3 and E4 available; visible width of profile 150 mm.

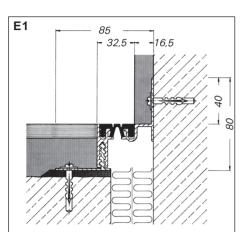


## FLOOR/WALL-CONNECTIONS

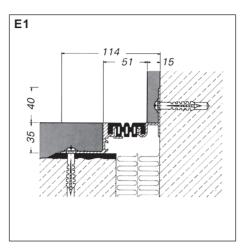
CORNER-VERSIONS

## MIGUA.

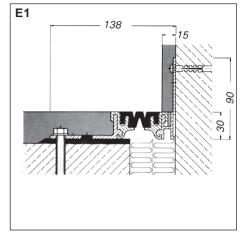
SERIES FL 21/..., FV 35/..., FV 41/...

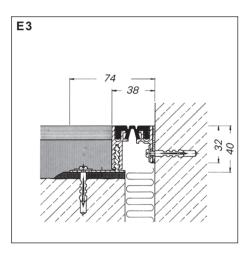


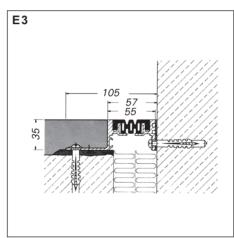
SERIES FP 55/..., FP 55/...4S, FP 55/...MS/NI

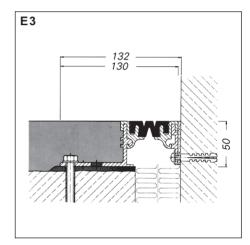


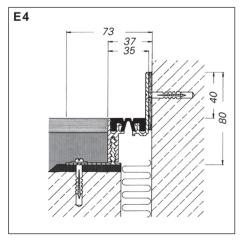
SERIES FP 60/..., FP 60/...MS/NI

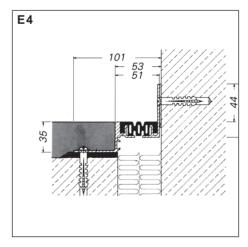


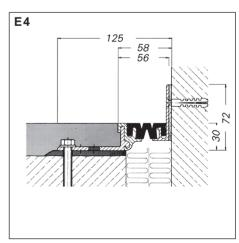












Example of SERIES FV 35/... Page 4

Example of SERIES FP 55/...
Page 15

Example of SERIES FP 60/...
Page 19

These corner-versions are also available for Series FK.../..., FT.../..., FG.../... and FPG 55/...

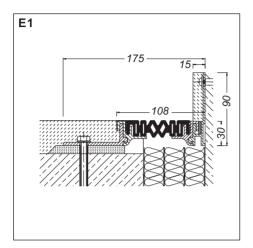


## FLOOR/WALL-CONNECTIONS

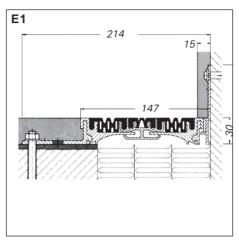
CORNER-VERSIONS

## MIGUA.

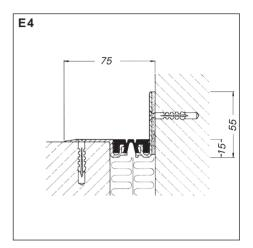
SERIES FP 70/..., FP 100/... NI, FPO 116/...

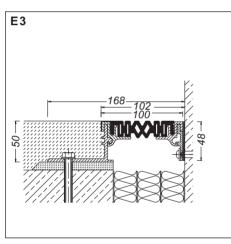


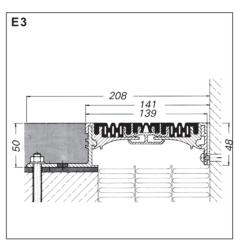
SERIES FP 135/...

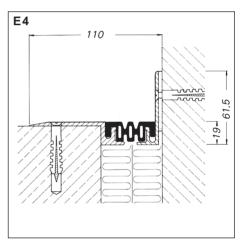


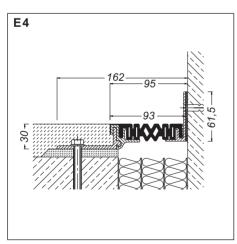
SERIES FN 20/35/41/50/58/65/90

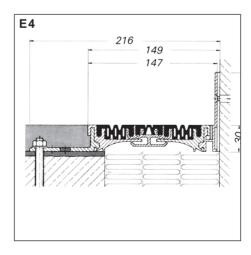


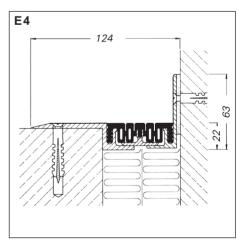












Example of SERIES FP 100/.. NI Page 24

Example of SERIES FP 135/... Page 25

Example of SERIES FN 35/50/65 Page 33-36

These corner-versions are also available for Series FP 70/...NI, FP 100/...NI, FNG .../..., FKN .../... and FTN .../...



#### INSTALLATION INSTRUCTIONS

## MIGUA.

#### **CONTRACTION JOINT PROFILES**

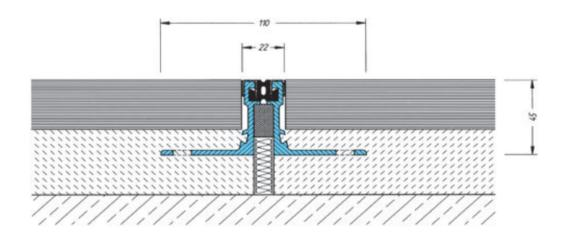
Example SERIES ESF 22/... NI

A 12 mm thick joint filler strip must be placed between the aluminium mounting brackets. The height of the joint filler depends on the overall height required, but it must be sufficient to ensure that the screed is completely separated at the joint locations. This strip also helps levelling the profile. The perforated legs of the profile are pressed into the first fresh layer of mortar or screed and levelled

Then more screed is applied. Depending on the thickness of the floor finish (measured from top edge of profile) the ESF profile must oversail the screed to suit.

If profiles are installed in magnesite floors and/or in wet areas (canteen kitchens, sanitary rooms, etc.), we recommend the use of stainless steel profiles ES.

Please send us your enquiry.



ESF 22/45 NI

#### FOR FLOATING FLOOR FINISHES SERIES FV, FK, FT, FG

For floating floor finishes, the profiles are installed after the insulation sheets have been placed.

The perforated mounting brackets of the profiles are pressed into the first fresh layer of screed. Then more screed is applied.

The thickness of screed below the profiles must be at least 20 mm, which guarantees that the screed will not break off under load.

The perforated mounting brackets ensure secure fixing. This method of installation avoids the transmission of sound.

For floating floor finishes, our profiles of series FT 35/... and FK 35/... are particularly recommended as a carpet and/or PVC-floor covering is usually laid on the screed later on.

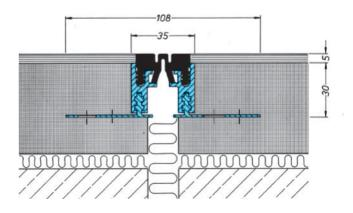
These profiles are supplied with a flush mounted distance insert. The top edge of the aluminium profile can be used as a screeding guide.

The distance insert protects the profile until the finish is laid. So the aluminium profiles are flush with the screed and cannot be damaged by site traffic.

When carpets are to be glued, the carpet must slightly overlap the distance insert. The excess is cut off after glueing, using the inner edge of the aluminium as a guide.

Care must be taken to ensure glue is kept away from the aluminium profiles.

The distance insert is removed and replaced with either the FT or FK insert. Water or a mild detergent solution may be used to lubricate the insert to facilitate installation.



A steel roller may be used to assist installation. Do not use a hammer which may loosen the mounting brackets.

If profiles are installed in magnesite floors and/or in wet areas (canteen kitchens, sanitary rooms, etc.), we recommend the use of stainless steel profiles. Please see page 8 to 14 Series ES 20/..., ES 33/..., ES 60/....



#### INSTALLATION INSTRUCTIONS

### MIGUA

#### FOR SHEETS, TILES AND COMPOSITIVE SCREED

An epoxy strip (approx. 100 mm wide) must be laid on the sub-base on both sides of the joint. Place the profile into the epoxy whilst still wet and tap gently into place until the desired level is achieved. Care must be taken that the mounting brackets are fully embedded and that there is now hollow space between them and the sub-base.

After the epoxy has hardened, the mounting brackets of the profile are to be fixed to the sub-base with screws and dowels (in case of dynamic loads with chemical anchors, e.g. UPAT UKA 3 M 8). Care must be taken that the profile is absolutely straight, so that the screed, tiles, or sheet flooring material will be exactly flush with the edge of the profile. Fixings are made at a distance of approx. 35 cm.

The profile will only fulfill its functions satisfactorily if the side plates are installed in such a way that no movement can occur

between them and the sub-base. Adjoining lengths of profile are connected by sliding the individual sections into each other or using connecting pieces (e.g. for profiles FP 55/...).

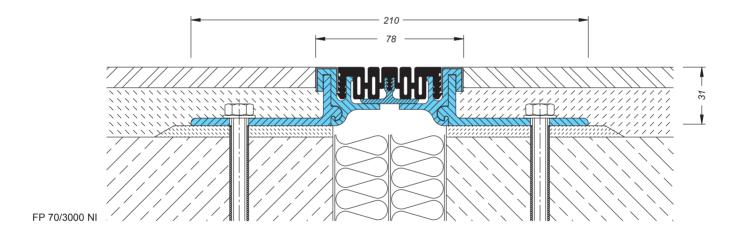
Profiles with adjustable heights (e.g. FV 35/6075) are supplied set to the lowest setting if an installation height is not specified on the order

If profiles are installed in magnesite floors and/or in wet areas (canteen kitchens, sanitary rooms, etc.), we recommend the use of stainless steel profiles.

Please see page 8 to 14 Series ES 20/..., ES 33/..., ES 60/....

On request we can supply factory produced angle-, cross-and T-pieces.

Complete systems with all required connections can be manufactured to detailed drawings in our works.



## SERIES D 12/..., D 15/..., D 20/...

FOR WALLS AND CEILINGS WITH PLASTER AND TILES

## MIGUA \_\_\_\_

# ■ GOOD FIXING AND ADHERENCE UNDER PLASTER

BY PERFORATED MOUNTING BRACKETS


## ■ DOUBLE PROTECTION AGAINST WATER

DUE TO DOUBLE SLIDING OF THE SEALING INSERT WITHIN THE METAL PROFILES

## ■ PROFILE ABSORBS LARGE MOVEMENTS

WITH FOLD INSERT

■ PROFILE ABSORBS SETTLEMENTS
BY SLIDING OF INSERT WITHIN THE METAL
PROFILE



#### TECHNICAL DATA

Profile FOR STRAIGHT JOINTS	Joint width max. mm	Total movement mm	Visible width of profile mm	Total width of profile mm	Installation height mm	Profile FOR CORNER JOINTS	Joint width max. mm	Total movement mm	Visible width of profile mm	Total width of profile mm	Installation height mm
D 12/ 300	30	10 +/- 5	32	110	12	DE 12/ 400	30	10 +/- 5	22	73	12
D 12/ 500	75	40 +/- 20	75	155	12	DE 12/ 600	75	40 +/- 20	55	113	12
D 12/ 700	100	50 +/- 25	100	180	12	DE 12/ 800	100	50 +/- 25	80	138	12
D 12/ 900	150	100 +/- 50	150	230	12	DE 12/1100	150	100 +/- 50	125	188	12
D 12/1300	200	120 +/- 60	200	280	12	DE 12/1500	200	120 +/- 60	190	238	12
D 12/1400	250	180 +/- 90	250	330	12	DE 12/1600	250	180 +/- 90	220	288	12
D 12/1800	350	200 +/-100	350	430	12	DE 12/2200	350	200 +/-100	390	388	12

#### D 15/... FOR 15 MM PLASTER

D 15/ 300	30	10 +/- 5	32	110	15	DE 15/ 400	30	10 +/- 5	22	76	15
D 15/ 500	75	40 +/- 20	75	155	15	DE 15/ 600	75	40 +/- 20	55	114	15
D 15/ 700	100	50 +/- 25	100	180	15	DE 15/ 800	100	50 +/- 25	80	139	15
D 15/ 900	150	100 +/- 50	150	230	15	DE 15/1100	150	100 +/- 50	125	189	15
D 15/1300	200	120 +/- 60	200	280	15	DE 15/1500	200	120 +/- 60	190	239	15
D 15/1400	250	180 +/- 90	250	330	15	DE 15/1600	250	180 +/- 90	220	289	15
D 15/1800	350	200 +/-100	350	430	15	DE 15/2200	350	200 +/-100	390	389	15

#### D 20/... FOR 20 MM PLASTER

D 20/ 300	30	10 +/- 5	40	111	20	DE 20/ 400	30	10 +/- 5	25	81	20
D 20/ 500	75	40 +/- 20	75	160	20	DE 20/ 600	75	40 +/- 20	60	116	20
D 20/ 700	100	50 +/- 25	100	180	20	DE 20/ 800	100	50 +/- 25	85	141	20
D 20/ 900	150	100 +/- 50	150	230	20	DE 20/1100	150	100 +/- 50	130	191	20
D 20/1300	200	120 +/- 60	200	280	20	DE 20/1500	200	120 +/- 60	180	241	20
D 20/1400	250	180 +/- 90	250	330	20	DE 20/1600	250	180 +/- 90	210	291	20
D 20/1800	350	200 +/-100	350	430	20	DE 20/2200	350	200 +/-100	380	391	20



## SERIES D 12/..., D 15/..., D 20/...

FOR WALLS AND CEILINGS WITH PLASTER AND TILES

## MIGUA\_


- GOOD FIXING AND ADHERENCE UNDER PLASTER

  BY PERFORATED MOUNTING BRACKETS
- DOUBLE PROTECTION

  AGAINST WATER

  DUE TO DOUBLE SLIDING OF THE SEALING INSERT WITHIN THE METAL PROFILES
- PROFILE ABSORBS LARGE MOVEMENTS

  WITH FOLD INSERT
- PROFILE ABSORBS SETTLEMENTS
  BY SLIDING OF INSERT WITHIN THE METAL
  PROFILE



**TECHNICAL DATA** 

#### **MATERIAL**

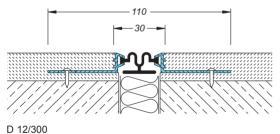
Aluminium side plates with perforated mounting brackets Flexible high quality elastomeric insert for interior and exterior use (weather resistant).


Production length: 4 m, Standard colour: grey
Profile types D 12/300, DE 12/400, D 15/300, DE 15/400, D 20/300 and DE 20/400 can also be supplied with a beige insert

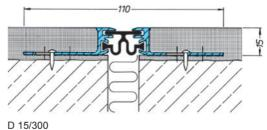
If longer lengths than 4 m are required, exact details of total joint lengths must be stated. The fold insert is then supplied in one piece up to approx. 50 m for the complete joint.

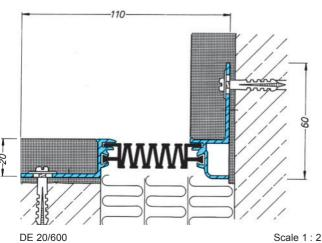
Fold insert: up to 50 m length

Installation instructions: page 45









Insert of profile D 12/500 and DE 12/600 D 15/500 and DE 15/600 D 20/500 and DE 20/600

Insert of profile D 12/700 and DE 12/800 D 15/700 and DE 15/800 D 20/700 and DE 20/800

Insert of profile D 12/900 and DE 12/1100 D 15/900 and DE 15/1100 D 20/900 and DE 20/1100

Insert of profile D 12/1300 and DE 12/1500 D 15/1300 and DE 15/1500 D 20/1300 and DE 20/1500



#### SERIES FA 25/...

FOR COVERING JOINTS IN WALLS. CEILINGS AND FACADES - SURFACE FIXING

## MIGUA \_\_\_\_\_

### ■ DOUBLE PROTECTION AGAINST WATER


DUE TO DOUBLE SLIDING OF THE SEALING INSERT WITHIN THE METAL PROFILES

PROFILE ABSORBS LARGE MOVEMENTS

WITH FOLD INSERT

- PROFILE ABSORBS SETTLEMENTS
  BY SLIDING OF INSERT WITHIN THE METAL
  PROFILE
- CELLULAR RUBBER SEALING STRIPS

TO COMPENSATE FOR UNEVENESS IN THE BUILDING SURFACE



#### TECHNICAL DATA

Profile FOR STRAIGHT JOINTS	Joint width min. mm	Total movement mm	Total width of profile mm	Installation depth mm
FA 25/ 300	30	10 +/- 5	111	12
FA 25/ 500	75	40 +/- 20	157	12
FA 25/ 700	100	50 +/- 25	182	12
FA 25/ 900	150	100 +/- 50	232	12
FA 25/1300	200	120 +/- 60	282	12
FA 25/1400	250	180 +/- 90	332	12
FA 25/1800	350	200 +/-100	432	12

#### **MATERIAL**

Aluminium side plates with flexible high quality elastomeric insert for interior and exterior use (weather resistant)

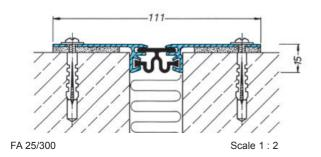
Aluminium side plates with cellular rubber sealing strips.

Production length: 4 m, Standard colour: grey
Profile type FA 25/300 can also be supplied with a beige insert.

If longer lengths than 4 m are required, exact details of total joint lengths must be stated
The fold insert is then supplied in one piece up to approx. 50 m for the complete joint

Installation instructions: page 45

The profiles can also be supplied with holes for fixing with screws (distance 300 mm each).



Insert of profile FA 25/500 and FAE 25/600

Insert of profile FA 25/700 and FAE 25/800

Insert of profile FA 25/900 and FAE 25/1100

Insert of profile FA 25/1300 and FAE 25/1500



### SERIES FAE 25/...

FOR COVERING JOINTS IN WALLS, CEILINGS AND FACADES – SURFACE FIXING

## **MIGUA**


### DOUBLE PROTECTION AGAINST WATER

DUE TO DOUBLE SLIDING OF THE SEALING INSERT WITHIN THE METAL PROFILES

- PROFILE ABSORBS LARGE MOVEMENTS

  WITH FOLD INSERT
- PROFILE ABSORBS SETTLEMENTS
  BY SLIDING OF INSERT WITHIN THE METAL
  PROFILE
- CELLULAR RUBBER SEALING STRIPS

TO COMPENSATE FOR UNEVENESS IN THE BUILDING SURFACE



#### TECHNICAL DATA

Profile FOR CORNER JOINTS	Joint width min. mm	Total movement mm	Total width of profile mm	Installation depth mm
FAE 25/ 400	30	10 +/- 5	69	12
FAE 25/ 600	75	40 +/- 20	114	12
FAE 25/ 800	100	50 +/- 25	139	12
FAE 25/1100	150	100 +/- 50	189	12
FAE 25/1500	200	120 +/- 60	239	12
FAE 25/1600	250	180 +/- 90	289	12
FAE 25/2200	350	200 +/-100	389	12

#### MATERIAL

Aluminium side plates with flexible high quality elastomeric insert for interior and exterior use (weather resistant)

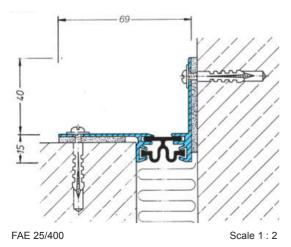
Aluminium side plates with cellular rubber sealing strips.

Production length: 4 m, Standard colour: grey
Profile type FAE 25/400 can also be supplied with a beige insert.

If longer lengths than 4 m are required, exact details of total joint lengths must be stated
The fold insert is then supplied in one piece up to approx. 50 m for the complete joint

Installation instructions: page 45

The profiles can also be supplied with holes for fixing with screws (distance 300 mm each).





Insert of profile FA 25/500 and FAE 25/600

Insert of profile FA 25/700 and FAE 25/800

Insert of profile FA 25/900 and FAE 25/1100

Insert of profile FA 25/1300 and FAE 25/1500



#### **SERIES FA 12/...**

FOR COVERING JOINTS IN WALLS, CEILINGS AND FACADES - SURFACE FIXING

## MIGUA.

# PROFILE ABSORBS LARGE MOVEMENTS


WITH FOLD INSERT

# ■ PROFILE ABSORBS SETTLEMENTS BY SLIDING OF INSERT WITHIN THE METAL PROFILE

## ■ CELLULAR RUBBER SEALING STRIPS

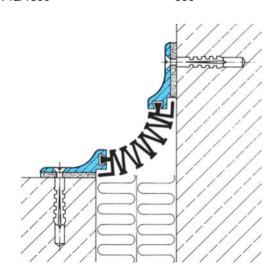
TO COMPENSATE FOR UNEVENESS IN THE BUILDING SURFACE

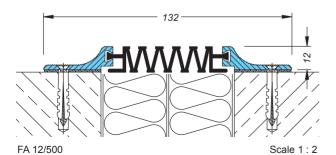
CAN ALSO BE USED AS CORNER VERSION SEE DRAWINGS



#### TECHNICAL DATA

Profile	Joint width max. mm	Total movement mm	Total width of profile mm	Profile height mm
FA 12/ 500	75	40 +/- 20	132	12
FA 12/ 700	100	50 +/- 25	157	12
FA 12/ 900	150	100 +/- 50	207	12
FA 12/1300	200	120 +/- 60	257	12
FA 12/1400	250	180 +/- 90	307	12
FA 12/1800	350	200 +/-100	407	12





#### **MATERIAL**

Aluminium side plates with flexible high quality elastomeric insert for interior and exterior use (weather resistant)

Aluminium side plates with cellular rubber sealing strips

Production length: 4 m Standard colour: grey Fold insert: up to 50 m length

Installation instructions: page 45

If longer lengths than 4 m are required, exact details of total joint lengths must be stated. The fold insert is then supplied in one piece up to approx. 50 m for the complete joint.

The profiles can also be supplied with countersunk holes for fixing with screws (distance 300 mm each).



Insert of profile FA 12/500

Insert of profile FA 12/700

Insert of profile FA 12/900

Insert of profile FA 12/1300



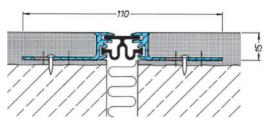
#### INSTALLATION INSTRUCTIONS

SERIES D 12/..., D 15/..., D 20/..., FA 25/..., FA 12/...

## MIGUA.

#### SERIES D 12/..., D 15/..., D 20/...

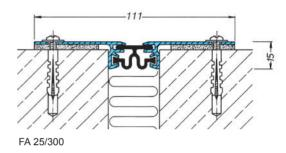
The part of the profile remaining visible after installation is protected from dirt during transport and plastering by an adhesive strip. The perforated side plates are fixed to the substrate with nonrusting steel nails. Before the aluminium side plates are fixed, a 70 mm wide strip of mortar must be applied on both sides of the joint. The profiles are designed for a thickness of plasterwork of 12 mm, 15 mm or 20 mm. If thicker plaster skins are required, compensation must be made for this in the initial mortar layer placed under the side plates. The profile must be fixed rigidly to the substrate and must on no account be allowed to have free movement, otherwise cracks in the plaster will occur. Fixings must be made as far as possible from the edge of the joint to prevent spalling of the wall.



D 15/300

#### **SERIES FA 25/...**

The surfaces on which the profile will be placed adjoining the joint must be smooth and free from contamination. The protruding part of the profile will be placed in the joint, so that the side plates provided with cellular rubber strips lie firmly on the base. Then profiles are aligned and fixed by screws and dowels. If joints on the inside of the building are to be covered, it is sufficient to glue the profiles in place with a contact adhesive. For this, the wall surfaces, however, are to be absolutely smooth and free from contamination and paint. Always leave a gap of approx. 5 mm at the butt joints of the aluminium profiles in case of exterior use. After installation a permanently flexible sealing compound should be applied to these gaps.

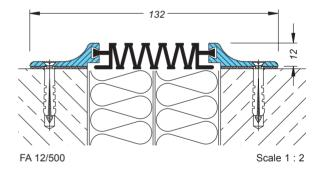


#### **SERIES FA 12/...**

The surfaces on which the profile will be placed adjoining the joint must be smooth and free from contamination. Then profiles are aligned and fixed by screws and plugs. If joints on the inside of the building are to be covered, it is sufficient to glue the profiles in place with a contact adhesive. For this, the wall surfaces, however, are to be absolutely smooth and free from contamination and paint. Always leave a gap of approx. 5 mm at the butt joints of the aluminium profiles in case of exterior use. After installation a permanently flexible sealing compound should be applied to these gaps.



- 1. The insert must be installed in slight tension in width to ensure that the ribs in the insert retain their straightness.
- 2. Fold inserts must always be installed in one continuous length (not butt- or lap-jointed).
- 3. Always start installation at the top of the joint. To avoid slipping, the insert must be fixed on the top by pinching the aluminium groove with a pair of pliers, chisel, hammer or similar. Before installation is started, the first 1 2 metres of insert must be pinched at intervals of approx. 100 mm on both sides. Then further aluminium profiles are pushed from below and fixed with screws.






## **SERIES WP 255/22**

#### **ALL-METAL PROFILE FOR WALLS AND CEILINGS**

## MIGUA \_\_\_\_\_

- PROFILE ABSORBS LARGE MOVEMENTS
- **INVISIBLE FIXING**
- QUICK AND EASY INSTALLATION DUE TO SNAP-IN-COVER
- VANDAL-PROOF



#### TECHNICAL DATA

Profile	Joint width max. mm	Total movement mm	Visible width of profile mm	Total width of profile mm	Installation height mm
WP 255/22	110	100 +/-50	255	255	22
WP 255/22 E2 (corner version)	205	100 +/-50	255	277	22

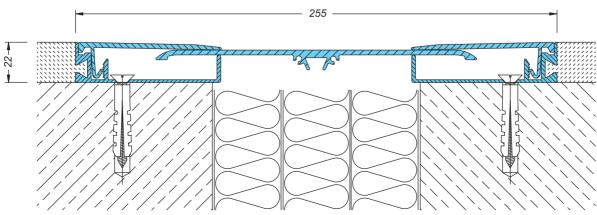
#### **MATERIAL**

Aluminium cover profiles with striated top surface

Production length: 3 m

Colour: aluminium

The profile can be supplied for other joint width on request. Details on request.



WP 255/22 Scale 1 : 2



## **SERIES KF KLEMM-FIX**

FOR COVERING JOINTS IN WALLS, CEILINGS AND FACADES - SURFACE FIXING


## MIGUA\_

#### QUICK AND EASY INSTALLATION

- ANCHORING BY
  SPECIAL STEEL SPRING CLIPS
- **PERFECT OPTICAL APPEARANCE**

AND STRAIGHTNESS BY CONTINUOUS STEEL INSERT

SECURE AND PERMANENT FIXING
BY CLOSE SPACING OF CLIPS
20 CM EACH



#### TECHNICAL DATA

Profile	Joint width	Width of cover	*Depth of Joint min.	Standard colour
	mm	mm	mm	
KF 55/1530	15-35	50	40	grey
KFE 55/1531	20-35	47	40	grey
KF 55/3560	35-60 (15-35)	75	50	grey
KFE 55/3561	40-60	73	50	grey

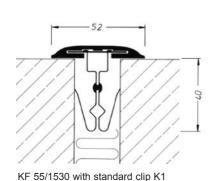
<sup>\*</sup>see detail below in case of long clip K2

#### **MATERIAL**

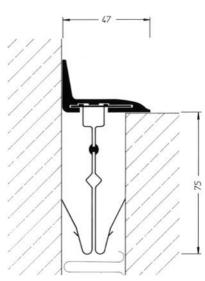
Flexible high quality elastomeric cover, long wearing, weather resistant, temperature resistant (-30°C to +120°C), extensively resistant to oils, acids and bitumen, with steel insert and stainless steel spring clips (5 spring clips will be supplied per running meter)

Production length: 20 m

Profiles of series KF 55/1530 and KFE 55/1531 will be normally supplied with the short standard clip **K1**Profiles can also be supplied with longer clip **K2**, if desired (at extra charge)
The profile KF 55/3560 can be supplied with the clips K1 or K2 of profile KF 55/1530 for joint width 15 - 35 mm on request Exact details must be stated.



Scale 1:2



KFE 55/1531 with special clip K2




## SERIES KF 250/..., KFE 250/... KLEMM-FIX

FOR COVERING JOINTS IN WALLS, CEILINGS AND FACADES – SURFACE FIXING

## MIGUA\_

#### QUICK AND EASY INSTALLATION

- PERMANENTLY ANCHORING
  BY SPECIAL STEEL SPRING CLIPS
- VERY LONG DURABILITY
  BY USING STAINLESS STEEL SPRING CLIPS



#### TECHNICAL DATA

Profile	Joint width	Width of cover	Depth of joint min.	Material	Standard colours
	mm	mm	mm		
KF 250/30	15-35	50	40	Aluminium	aluminium (natural)
KFE 250/ 31	15-35	40	40	Aluminium	aluminium (natural)
KF 250/70*	15-35	70	40	Aluminium	aluminium (natural)
KFE 250/71	15-35	50	40	Aluminium	aluminium (natural)
KF 250/100*	15-35	100	40	Aluminium	aluminium (natural)
KFE 250/101**	35-60	75	70	Aluminium	aluminium (natural)
KF 250/150**	35-80	150	70	Aluminium	aluminium (natural)
KF 250/170**	35-80	170	70	Aluminium	aluminium (natural)

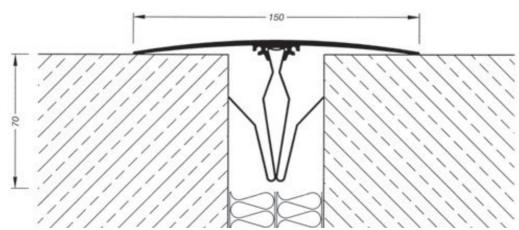
<sup>\*</sup>Special clips for joint width 35 - 80 mm (Joint depth min. 70 mm) are available on request.

#### **MATERIAL**

Aluminium cover profile with stainless steel spring clips Production length: 3 m

4 spring clips will be supplied per length of 3 m, 6 spring clips are provided for KF 250/100 and KF 250/150, 8 spring clips are provided for KF 250/170

The aluminium profiles can be anodized in our works on request for important orders



KF 250/150 with special clip Scale 1 : 2

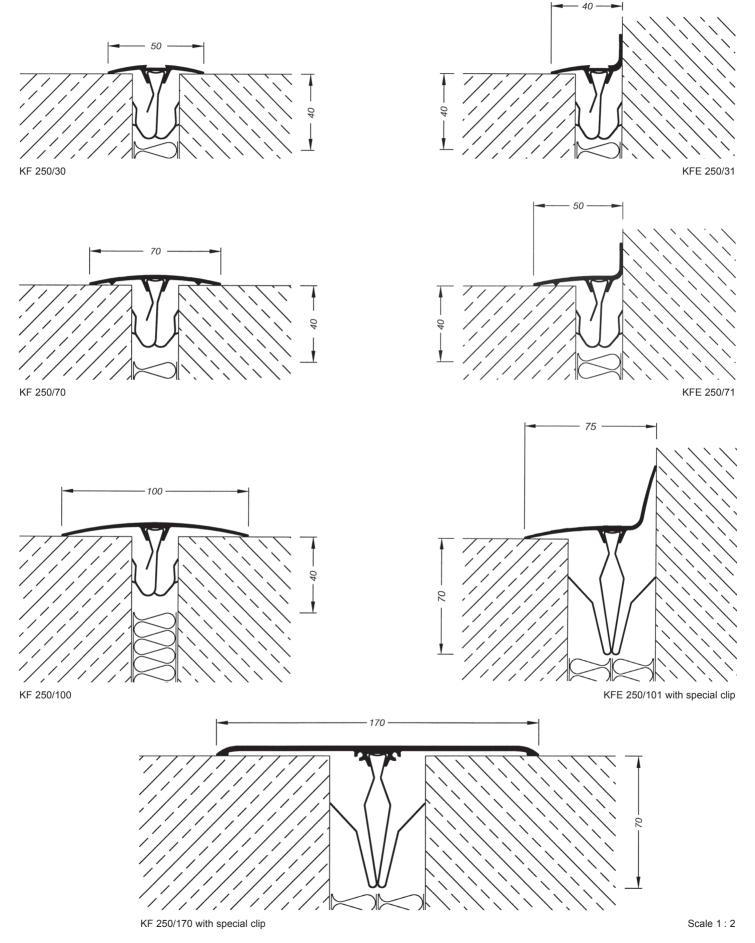


<sup>\*\*</sup>Profiles are only available with special clips.

## **SERIES KF 250/..., KFE 250/... KLEMM-FIX**

FOR COVERING JOINTS IN WALLS, CEILINGS AND FACADES – SURFACE FIXING

## MIGUA.



## **SERIES DF 35/12, DF 50/12**

FOR JOINTS IN WALLS OF SANDWICH TYPE PLASTERBOARD


## MIGUA\_

- FLEXIBLE HIGH QUALITY ELASTOMERIC INSERT REPLACEABLE AT ANY TIME
- SAME APPEARANCE OF JOINTS IN FLOORS AND WALLS

AS THE SAME TYPE OF INSERT USED FOR BOTH APPLICATIONS
BY USING SYNCA INSERTS OF
SERIES FV 35/... respectively FP 55/...

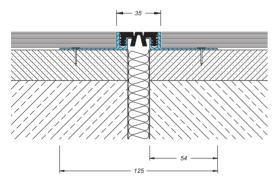
■ EASY INSTALLATION

BY MEANS OF NAILS OR SCREWS

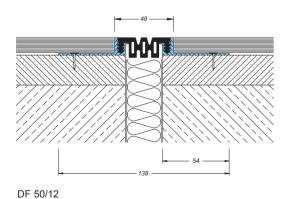


#### TECHNICAL DATA

Profile	Joint width max. mm	Total movement mm	Visible width of profile mm	Total width of profile mm	Installation height mm	Example for application
DF 35/12	30	10 +/-5	35	125	14	for installation under sandwich type
DF 50/12	50	16 +/-8	48	138	14	plaster board of 12,5 mm thickness



DF 35/12



Scale 1:3

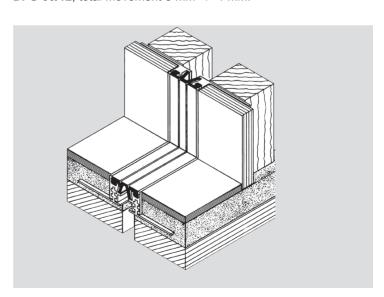
#### **MATERIAL**

Aluminium side plates with flexible high quality elastomeric insert, long wearing, weather resistant, temperature resistant (-30°C to +120°C), extensively resistant to oils, acids and bitumen.

Production length: 3 m, Standard colours: black, grey, light beige Profile DF 35/12 additionally brown

These profiles are also available as corner versions (see page 36-37)

The profiles are also avaiable with **smooth** insert; **DFG 35/12**, total movement 6 mm +/- 3 mm respectively **DFG 50/12**, total movement 8 mm +/- 4 mm.





## SERIES FB 20/...


#### FOR PRECAST CONSTRUCTION AND FAIR FACED IN-SITU CONCRETE

### MIGUA \_\_\_\_\_

- SECURE FIXING AND
  GOOD WATERTIGHTNESS
  BY PERMANENT ELASTICITY AND SPECIAL
  DESIGN OF THE SITE BARBS
- VERY GOOD SOUND

  AND THERMAL INSULATION

  BY SPECIAL CELLULAR DESIGN OF
  THE PROFILES
- **INTERSECTIONS EASILY POSSIBLE**

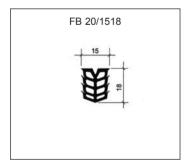


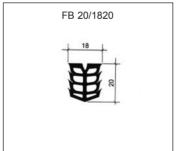
#### TECHNICAL DATA

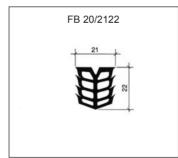
Profile	Nominal joint width mm	Depth of joint min. mm	Total movement mm
FB 20/1518	10	25	6
FB 20/1820	12	25	6
FB 20/2122	15	30	7
FB 20/2422	18	30	7
FB 20/3028	20	35	12
FB 20/4030	28	45	14
FB 20/5038	35	55	20
FB 20/6048	45	65	20

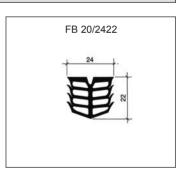
#### **MATERIAL**

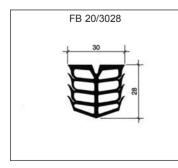
SYNCA-Rubber, long wearing, weather resistant, temperature resistant (-30°C to +120°C), extensively resistant to oils, acids and bitumen. Production length: 20 m, standard colours: black, grey

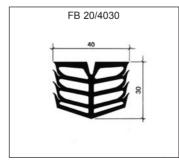


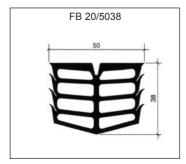


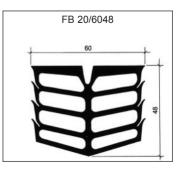












Scale 1:2




## **SPECIAL PROFILES**

OUTSIDE THE STANDARD PROGRAM (NOT SUITABLE FOR EXPANSION JOINTS)

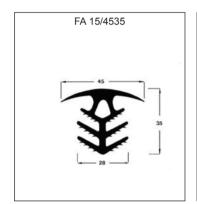
## MIGUA\_\_

#### **■ FOR SPECIAL CASES**

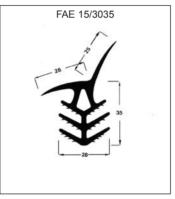
PLEASE ALWAYS TEST THE USABILITY BY MAKING A TEST INSTALLATION



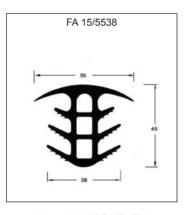
#### TECHNICAL DATA



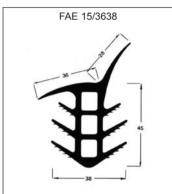
Material: MIGUFLEX Joint width: 20 mm Production length: 4 m Colour: grey



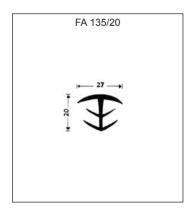
Material: MIGUFLEX for corner joints, width: 20 mm Production length: 4 m Colour: grey




Material: MIGUFLEX Joint width: 25 mm Production length: 4 m Colour: grey



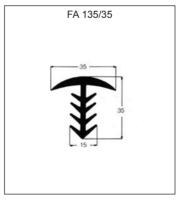
Material: MIGUFLEX for corner joints, width: 25 mm Production length: 4 m Colour: grey



Material: Modified PVC Joint width: 8 mm Production length: 4 m Colour: grey



Material: Modified PVC for corner joints, width: 8 mm Production length: 4 m Colour: grey



Material: Modified PVC Joint width: 10 mm Production length: 4 m Colour: grey

These profiles must be glued in the joint to perform.

Further special profiles on request.

Scale 1:2





# MIGUA EXPANSION JOINT SYSTEMS

# MIGUTRANS HEAVY DUTY EXPANSION JOINT SYSTEMS

MIGUTAN
WATERTIGHT EXPANSION JOINT SYSTEMS

# MIGUPREN WATERTIGHT CORRUGATED JOINT SYSTEMS FOR FLAT ROOFS

MIGUNOX
SOLID STAINLESS STEEL / STEEL HEAVY DUTY SYSTEMS







#### **WORLDWIDE**

More than 10 million metres of our profiles have been performing for decades to the complete satisfaction of Architects, Builders and Owners.

Our selected Representatives and Partners all over the world

– backed by our Export and Engineering Departments in Germany –
give best advice and solutions for standard, special and unique situations.

MIGUA – over 50 years experience in manufacture and supply of expansion joint systems – regarded as market leaders throughout Europe.

Please contact us to discuss your requirements and to obtain samples for evaluation.

#### MIGUA FUGENSYSTEME GMBH & CO. KG

P.O.Box 1260, D-42479 Wuelfrath Dieselstrasse 20, D-42489 Wuelfrath Phone +49 (0)2058/774-0, Fax +49 (0)2058/774-48 e-Mail info@migua.de, Internet www.migua.com

